NBE Annual Report 2013-14

_____|





| | (| CONTENT | S |
|------|------|--|----------|
| S.No | o. C | Chapter | Page No. |
| Т | Intr | roduction | 1 |
| II. | Go | overning Body & Committees | 9 |
| III | Me | eetings of the Governing Body | 12 |
| IV | Exe | ecutive Summary | 13 |
| V | Act | tivities undertaken during the year | |
| | 1. | Examinations | |
| | | i Centralized Entrance Test | 19 |
| | | ii Centralized Entrance Test (Super Specialty) | 19 |
| | | iii Centralized Entrance Test (Post Diploma) | 19 |
| | | iv Fellowship Entrance Examination | 20 |
| | | v DNB Final Examination | 21 |
| | | vi Fellowship Exit Examination | 24 |
| | | vii Screening Test for FMG | 25 |
| | | viii AIPGMEE | 26 |
| | | ix PGET Karnataka | 27 |
| | | x PGET Jharkhand | 28 |
| | 2. | Counseling | 29 |
| | 3. | Registration | 30 |
| | 4. | Post Doctoral Fellowship Programmes | 31 |
| | 5. | Accreditation | 32 |
| | 6. | Training & Monitoring | 38 |
| | 7. | Thesis & Research | 45 |
| VI | NB | BE Welfare Fund Report | 50 |

VI NBE Welfare Fund Report



— |



T

|





- Since 1982 NBE has been functioning in the field of post graduate medical education. NBE is the only examining body of its kind in the country in the field of post graduate medical sciences. Continuing evaluation of quality and validity of the measurement mechanism and standards of examinations by constant interaction with experts in various disciplines of modern medicine and allied specialties are among its important activities.
- 2. NBE conducts examinations in 69 disciplines and subspecialties of modern medicine which includes DNB programme in 30 broad and 22 super specialties. NBE has accredited approximately 450 institutions/ hospitals in public and private sector all over the country. During the year 2013-14, the Accreditation committee recommended accreditation to 45 hospitals for Broad specialty, 34 hospitals for Super specialty and 20 hospitals for FNB courses accounting to 96 seats for broad specialty, 91 seats for Super specialty and 50 seats for FNB courses. Also renewal was granted to 318 hospitals for Broad specialty, 39 hospitals for Super specialty and 32 hospitals for

FNB courses accounting to 407 seats for Broad specialty, 133 for Super specialty and 117 for FNB courses.

- 3. National Board is also conducting Fellowship programme in 17 subspecialties for MD/MS/DNB doctors who have completed their training in the concerned specialties. Selection to the fellowship programme is based on an entrance test and admission to the courses is through centralized merit based counseling.
- 4. NBE provides a common national standard for evaluation of minimum level of attainment of the knowledge and competencies of postgraduate and postdoctoral training. Well equipped centers have been identified and accredited by NBE in the concerned specialties to provide excellent training infrastructure and faculty for the candidates. Diplomate Qualifications awarded by NBE have established benchmarks of high quality in the field of medical education in the country.
- 5. NBE is now conducting most of its Post Graduate Medical Entrance Examinations through Computer Based test delivery for a large candidate population. CBT implementation has not only made the NBE examination system more consistent and secure but also more convenient for the candidates. It not





only allows flexible scheduling and faster score reporting but also provides ease of access to candidates (especially to differentially abled candidates).

- The Diplomate/Fellow qualifications awarded by the National Board of Examinations have been equated with postgraduate degree and postdoctoral level qualifications of universities by the Government of India, Ministry of Health and Family Welfare.
- 7. The holders of NBE qualifications are eligible to be considered for specialists' posts in any hospital and for teaching positions at academic institutions. The holders of NBE qualifications awarded after an examination i.e. DNB, are eligible to be considered for specialists post / faculty in any hospital including training /teaching institution on a teaching post / as faculty members / teacher / Assistant Professor/ lecturer.
- 8. Over the years NBE's research engagements have also increased significantly. NBE has consistently promoted collaborations with various national and international agencies/bodies of repute in the field of medical education and research to promote and provide a broader range of both technical as well as academic

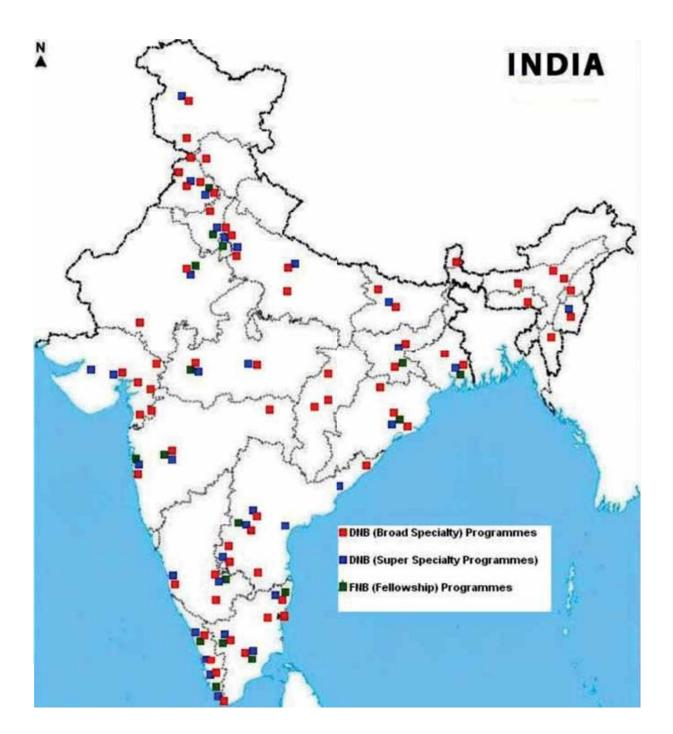
expertise to enrich the various DNB programmes being conducted by the board.

- 9. NBE in collaboration with Children's Heart Link, US, and People4People, India, are organizing interactive virtual teaching program for pediatric cardiology candidates to deliver a comprehensive and more widely accessible quality teaching program through CME sessions consisting of didactic webinars and Web discussions and quizzes.
- 10. NBE is also regularly conducting Faculty Development Workshops wherein the faculty is sensitized to carry out effective teaching, training and mentoring activities for DNB /FNB candidates.
- 11. Considering the emerging need to increase the pool of competent and skilled specialists and sub specialists so as to cater to the healthcare needs of the society and community at large, NBE has decided to introduce the following additional DNB & FNB programmes:
- DNB Thoracic Surgery
- Fellowship in Pediatric Gastroenterology
- Fellowship in Sports Medicine





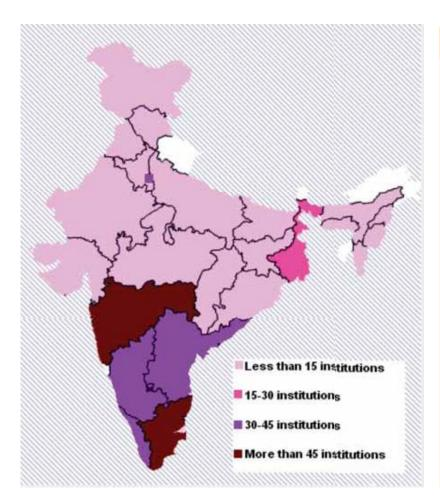
Presence of NBE: Bird's Eye View



3



State Wise Distribution of NBE Accredited Institutions for Broad Specialty Programmes

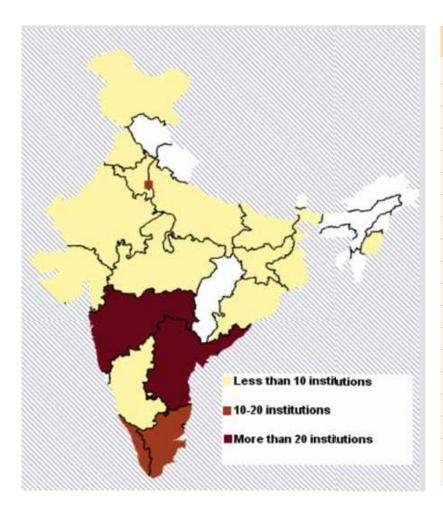


| State | No of Institutes |
|------------------|---------------------|
| Andhra Pradesh | 43 |
| Assam | 6 |
| Bihar | 4 |
| Chandigarh | 2 |
| Chattisgarh | 7 |
| Delhi | 38 |
| Gujarat | 11 |
| Haryana | 6 |
| Himachal Pradesh | 1 |
| Jammu & Kashmir | 5 |
| Jharkhand | 3 |
| Karnataka | 41 |
| Kerala | 32 |
| Madhya Pradesh | 9 |
| Maharashtra | 57 |
| Manipur | 1 |
| Meghalaya | 1 |
| Mizoram | 1 |
| Nagaland | 1 |
| Orissa | 5 |
| Pondicherry | 3 |
| Punjab | 6 |
| Rajasthan | 12 |
| Sikkim | 1 |
| Tamil Nadu | 51 |
| Uttar Pradesh | 12 |
| West Bengal | 18 |
| Grand Total | 377 |





State Wise Distribution of NBE Accredited Institutions for Super Specialty Programmes

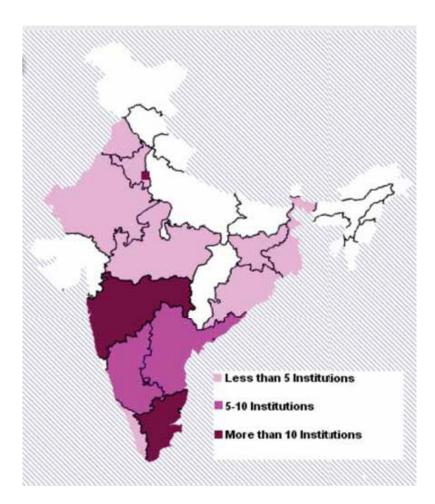


| State | No of Institutes |
|-----------------|---------------------|
| Andhra Pradesh | 21 |
| Bihar | 2 |
| Delhi | 19 |
| Gujarat | 4 |
| Haryana | 2 |
| Jammu & Kashmir | 1 |
| Jharkhand | 1 |
| Karnataka | 9 |
| Kerala | 10 |
| Madhya Pradesh | 3 |
| Maharashtra | 25 |
| Manipur | 1 |
| Orissa | 1 |
| Punjab | 2 |
| Rajasthan | 3 |
| Tamil Nadu | 19 |
| Uttar Pradesh | 3 |
| West Bengal | 9 |
| Grand Total | 135 |





State Wise Distribution of NBE Accredited Institutions for Fellowship Programmes



| State | No of Institutes |
|----------------|---------------------|
| Andhra Pradesh | 5 |
| Delhi | 10 |
| Haryana | 1 |
| Jharkhand | 1 |
| Karnataka | 5 |
| Kerala | 4 |
| Madhya Pradesh | 2 |
| Maharashtra | 13 |
| Orissa | 1 |
| Punjab | 1 |
| Rajasthan | 1 |
| Tamil Nadu | 10 |
| West Bengal | 3 |
| Grand Total | 57 |





NATIONAL AND INTERNATIONAL COLLABORATIONS



















PUBLIC HEALTH FOUNDATION OF INDIA





INDIAN RADIOLOGICAL & IMAGING ASSOCIATION





II GOVERNING BODY AND NBE COMMITTEES: 2013-14

The composition of Governing Body, NBE during the year 2013-14 is as follows:

| PROF. K SRINATH REDDY National Board of Examinations Medical Enclave, Ansari Nagar, New Delhi – 110029 | President |
|---|----------------|
| PROF. P S MAINI Principal Director & Adivser Sciences, Dept. of Orthopedics Surgery, Fortis Group of Hospitals, New Delhi | Vice-President |
| DR (Mrs.) MAHESHWARI SHARMA Batra Hospital & Med. Res,Centre, Tuglakabad Inst. Area, MB Road, New Delhi-62 | Vice-President |
| DR. R N SALHAN C-1/1233, Vasant Kunj New Delhi | Vice-President |
| PROF. BHABATOSH BISWAS Prof. & HOD, Cardio-Thoracic Surgery Institute of Cardio-Vascular Sciences, Kolkata | Vice-President |
| DR. JAGDISH PRASAD Director General of Health Services, Ministry of Health & Family Welfare, Nirman Bhawan, New Delhi | Member |
| AIR MARSHALL D.P. JOSHI, AVSM, PHS DGAFMS, Ministry of Defence, O/o the DGAFMS/DG-ID, 'M' Block, New Delhi | Member |





| DR. C.S. BHASKARAN President, National Academy of Medical Sciences Medical Enclave, Ansari Nagar, New Delhi – 110029 | Member |
|---|--------|
| DR D. MAJUMDAR President Dental Council of India Aiewan-e-Ghalib Marg, Kotla Road, New Delhi | Member |
| DR. JITENDRA B. PATEL President Indian Medical Association IMA House, New Delhi | Member |
| PRESIDENT Medical Council of India Sector - 8, Dwarka, New Delhi | Member |
| SH. ASHOK THAKUR Secretary, Higher Education Ministry of Human Resoruce Development Shastri Bhawan, New Delhi | Member |
| SH. SANJAY KUMAR SHRIVASTAVA Additional Secretary, & FA, Ministry of Health & Family Welfare, Nirman Bhawan, New Delhi-110011 | Member |
| SH. VED PRAKASH Chairman University Grants Commission Bahadur Shah Zafar Marg, New Delhi | Member |



DR. B.L. SHERWAL

Director Professor, Dept. of Microbiology, Lady Hardinge Medical College New Delhi

DR KALPANA BALAKRISHNA

Professor & Head of Department Dept. of Environmental Health & Engineering Sri Ramachandra University Porur, Chennai-600116

PROF. (DR.) BIPIN BATRA

Executive Director, National Board of Examinations Medical Enclave, Ansari Nagar, New Delhi – 110029 Member

Member Secretary & Executive Director



Member





III MEETINGS OF THE GOVERNING BODY

During the period, Two meetings of the governing body of NBE were held at New Delhi. Illustrative decisions taken during these meetings are as follows:

- 1. Approval for conducting AIPGEE 2014
- 2. Grant of accreditation to various hospitals.
- 3. Introduction of newer disciplines as :
 - a. DNB Thoracic Surgery,
 - b. Fellowship in Pediatric Gastroenterology and
 - c. Fellowship in Sports Medicine
- 4. Approval for fee revision
- 5. Approval for seat enhancement
- 6. Approval of Audited Annual Accounts and Audit Report
- 7. Consideration of various cases as referred by competent courts.





IV EXECUTIVE SUMMARY

1. In the year 2013-14 National Board of Examinations completed 32 years of its inception as an independent autonomous organization in the field of Post Graduate Medical Education. During the current year, NBE continued its progressive journey towards excellence in post graduate medical education, assessment and research with greater enthusiasm and equitable participation. National Board of Examinations during the year conducted DNB CET, CET-SS, PD-CET, Screening Test, AIPGMEE, Karnataka PGET, Jharkhand PGET, DNB Final, Fellowship Entrance Examination, and Fellowship Exit Examination for a total of 153,753 candidates

Total Candidates who took NBE examinations: 153,753

 DNB Final examination and Fellowship Exit examination were conducted across various centers in the country by NBE. Improvements in assessment methodology backed by research in assessment were instrumental in achieving excellence. During the year 2013-14, a total of 3185 candidates qualified DNB Final Examination for broad specialties, 316 candidates qualified DNB Final Examination for Super Specialties and 104 candidates qualified Fellowship Exit examination. Total Candidates who qualified DNB and FNB final examinations: 3605

 DNB CET July 2013 (in which 20686 candidates appeared), DNB CET January 2014 (in which 31667 candidates appeared), DNB CET SS January 2014 (in which 2179 candidates appeared) and DNB PD CET(in which 2801 candidates appeared) were all conducted on Computer Based Test (CBT) Mode. 881 candidates appeared for Fellowship Entrance Test January 2014 session.

Total Candidates appeared in DNB CET; DNB CET SS; FET; PDCET-58214

4. All India Post Graduate Medical Entrance Examination was conducted on All-India Basis for admission to All India 50% quota MD/MS/Diploma Seats - 2014 Admission Session (except for colleges located in Jammu & Kashmir and Andhra Pradesh) as a Computer Based Test from 25th November – 6th December 2013 in 38 cities and 71 test centres across the country. The candidates who were registering for AIPGMEE were provided with the option of choosing their examination centre, date and time through the online registration & scheduling system. A total of 70073 candidates





appeared for the AIPGMEE online examination out of which 44239 candidates passed the examination. The test comprised of 300 Multiple Choices, single correct response questions in English language only.

Total Candidates who appeared in AIPGMEE-70073

5. **Karnataka PGET:** During the year 2014, NBE conducted Karnataka PGET Medical and PGET Dental examinations for Selection and Admission to Post Graduate Medical and Dental Degree and Diploma Courses in the state of Karnataka. PGET Medical examination was conducted from 11th February to 15th February, 2014 in 11 cities. PGET Dental examination was conducted on 15th February, 2014.

| | Appeared | Passed |
|------------------------------|----------|--------|
| Karnataka PGET Medical | 7678 | 5124 |
| Karnataka PGET Dental | 1132 | 756 |

6. Jharkhand PGET 2014: NBE also conducted Jharkhand PGET examination for admission to PG Degree and Diploma courses in Medical subjects for the State Quota seats/Jharkhand Government Quota seats in Government Medical Colleges/Institutions within the State of Jharkhand from 11th February to 15th February, 2014. A total of 753 candidates appeared for the examination out of which 575 candidates passed the examination.

7. During the year 2013-14, two meetings of the Accreditation committee were held. The committee recommended accreditation to 45 hospitals for Broad specialty, 34 hospitals for Super specialty and 20 hospitals for FNB courses accounting to 96 seats for broad specialty, 91 seats for Super specialty and 50 seats for FNB courses. Also renewal was granted to 138 hospitals for Broad specialty, 39 hospitals for Super specialty and 32 hospitals for FNB courses accounting to 407 seats for Broad specialty, 133 for Super specialty and 117 for FNB courses.

Total seats available in DNB and FNB Courses: 4235

8. Admissions to various DNB & FNB courses are being done through Centralized merit based counseling conducted by NBE. For DNB CET-July 2013 session, 1471 candidates attended the counseling and 663 candidates registered. For DNB PDCET July 2013 session, 783 candidates attended the counseling and 417 candidates registered. For DNB PDCET January 2014 session, 871 candidates attended the counseling and 612 candidates have registered till now. For DNB CET SS



January 2014 session, 710 candidates attended the counseling and registration process is in process. For NBE FET January 2014 Session, 335 Candidates attended the counseling and 183 candidates have registered till now.

Total candidates that participated in counseling conducted by NBE-6305

Total No. of days on which counseling was conducted by NBE -52

9. NBE welfare Fund was created and registered under Societies Registration Act XXI to provide a fall back institutional mechanism and undertake activities related to the welfare of all its members and stakeholders. In addition to existing

committees under the NBE Welfare Fund i.e. namely Loan and Advance Committee, Finance Committee, Socio Cultural Committee, Mess Management Committee and Committee for Housing Society, two new committees were constituted namely Sports Committee, and General Welfare Committee for Members. Respective committees continued their activities and various events were organized for the members. The annual report for the society with audited statement of accounts was also prepared and approved as per procedure.

10. NBE maintained interface with more than 4100 faculty members and specialty experts from leading medical institutions of the country.



CONSULTATIONS











FACULTY DEVELOPMENT









1



FACULTY DEVELOPMENT












V ACTIVITIES UNDERTAKEN DURING THE YEAR

1. EXAMINATIONS

i **DNBCET** CENTRALIZED ENTRANCE TEST (CET):

There is a common CET for entry to all DNB Broad specialty courses. Candidates who have completed their compulsory internship after graduation are eligible to take the CET examination. DNB CET is of the MBBS exit standard. This is a computer based objective type test of three hours duration comprising of 180 multiple choice questions.


During the year 2013-14, 52353 candidates appeared out of which 38675 candidates passed the CET examination. There is 15% increase in the number of applicants for the DNB-CET during 2013-14.



ii <u>DNBCETSS</u> CENTRALIZED ENTRANCE TEST (SUPER-SPECIALITIES)

Entrance to various to post MD/MS/DNB Super Specialty courses is done through CET-SS entrance examination. Candidates in possession of Post Graduate Qualification are eligible to take the CET-SS examination.

During the year 2013-14, 2179 candidates appeared in CET-SS out of which 1701 candidates passed the CET-SS examination. There is an increase of 37% in the no. of aspirants for CET-SS.

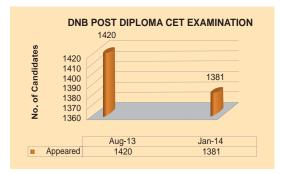




iii **DNBPDCET** CENTRALIZED ENTRANCE TEST (POST – DIPLOMA) :

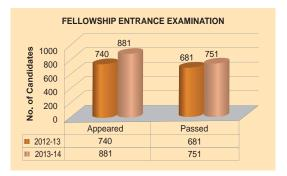
The Post Diploma CET is an entrance examination for entry to the DNB Broad Specialty secondary seats. Candidates having recognized Post Graduate Diploma qualification can apply for post Diploma-CET (PD-CET) Examination in the same Broad Specialty.

During the year 2013-14, a total of 2801 candidates appeared for the PD-CET examination in August 2013 & January 2014.



iv FELLOWSHIP ENTRANCE TEST:

This examination is held once in a year in the month of January for entry to fellowship courses. During the period under report, 881 candidates appeared and 751 candidates passed the fellowship Entrance Examination. There is an increase of approx 19 % in number of aspirants and the fellowship entrance test.







Candidates registered with NBE as a DNB trainee or in possession of MD/MS in the concerned specialty can appear in the DNB Final Examination after completing their requisite training. Final theory examination consists of 4 papers of 3 hours duration each consisting of structured short notes types of questions. Candidates successful in the DNB Final Examinations are eligible to appear in DNB Final Practical Examination. During the year 2013-14, practical centers were engaged by NBE. The specialty wise results for the year 2013-14 for DNB Final Examinations is given below:

| BROAD SPECIALTIES | | | | | |
|-------------------|--|----------|------|--------|--|
| S. NO. | SUBJECT | APPEARED | PASS | PASS% | |
| 1 | Anesthesiology | 643 | 425 | 66.10 | |
| 2 | Anatomy | 9 | 9 | 100.00 | |
| 3 | Bio-Chemistry | 16 | 14 | 87.50 | |
| 4 | Dermatology, Venereology And Leprosy | 102 | 70 | 68.63 | |
| 5 | Family Medicine | 122 | 69 | 56.56 | |
| 6 | Forensic Medicine | 2 | 0 | 0.00 | |
| 7 | General Medicine | 545 | 244 | 44.77 | |
| 8 | General Surgery | 506 | 278 | 54.94 | |
| 9 | Health Administration Including Hospital Administration | 7 | 6 | 85.71 | |
| 10 | Immuno Haematology & Blood Transfusion | 4 | 1 | 25.00 | |
| 11 | Microbiology | 21 | 18 | 85.71 | |
| 12 | Nuclear Medicine | 32 | 22 | 68.75 | |

DNB Final Examination 2013-14



-

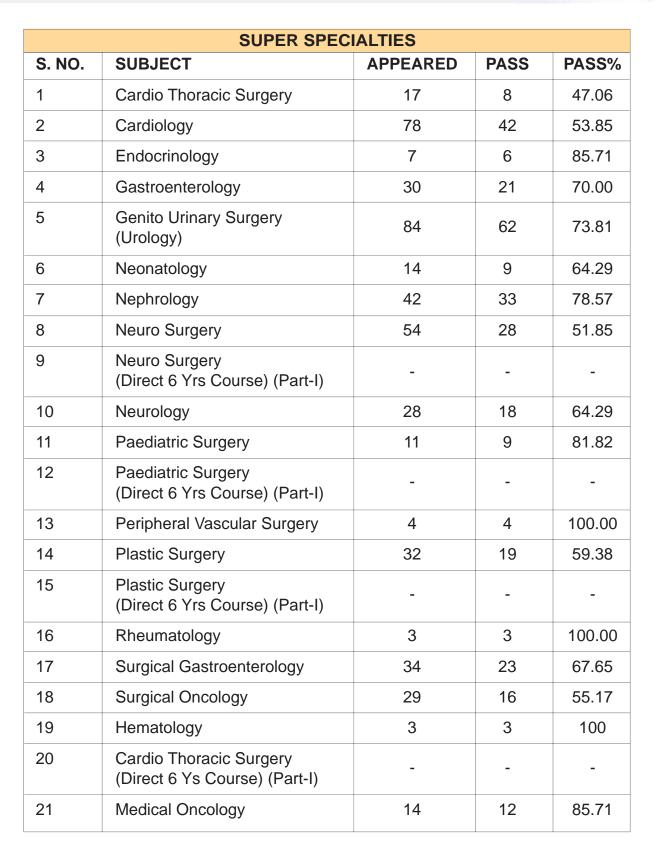


Ĺ

|

| BROAD SPECIALTIES | | | | | |
|-------------------|---|----------|------|--------|--|
| S. NO. | SUBJECT | APPEARED | PASS | PASS% | |
| 13 | Obstetrics And Gynecology | 847 | 509 | 60.09 | |
| 14 | Ophthalmology | 402 | 260 | 64.68 | |
| 15 | Orthopedics | 613 | 296 | 48.29 | |
| 16 | Oto-Rhino-Laryngology | 155 | 90 | 58.06 | |
| 17 | Pediatrics | 514 | 286 | 55.45 | |
| 18 | Pathology | 138 | 104 | 75.36 | |
| 19 | Pharmacology | 1 | 1 | 100.00 | |
| 20 | Physical Medicine And Rehabilitation | 9 | 6 | 66.67 | |
| 21 | Physiology | 9 | 4 | 44.44 | |
| 22 | Psychiatry | 66 | 38 | 57.58 | |
| 23 | Radio Diagnosis | 478 | 305 | 63.81 | |
| 24 | Radiotherapy | 65 | 44 | 67.69 | |
| 25 | Tuberculosis & Respiratory Diseases / Pulmonary Medicine | 108 | 65 | 60.19 | |
| 26 | Rural Surgery | 4 | 4 | 100.00 | |
| 27 | Social And Preventive Medicine | 21 | 17 | 80.95 | |
| 28 | Field Epidemiology | - | - | - | |







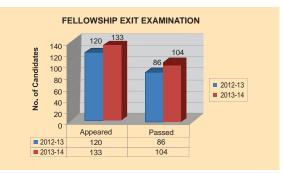


vi FELLOWSHIP EXIT EXAMINATION :

These examinations are held for assessing the candidates who have undergone 2 years of training as a fellowship trainee.

| FELLOWSHIP PROGRAMME 2013 | | | | | |
|---------------------------|---------------------------------------|----------|------|--------|--|
| S.NO. | SUBJECT | APPEARED | PASS | PASS% | |
| 1 | Cardiac Anesthesia | 14 | 11 | 78.57 | |
| 2 | Critical Care Medicine | 34 | 32 | 94.12 | |
| 3 | Hand & Micro Surgery | 3 | 1 | 33.33 | |
| 4 | High Risk Pregnancy & Perinatology | 5 | 2 | 40.00 | |
| 5 | Infectious Diseases | 3 | 3 | 100.00 | |
| 6 | Interventional Cardiology | 5 | 3 | 60.00 | |
| 7 | Laboratory Medicine | 1 | 1 | 100.00 | |
| 8 | Minimal Access Surgery | 17 | 14 | 82.35 | |
| 9 | Pediatric Cardiology | 13 | 12 | 92.31 | |
| 10 | Pediatric Hemato Oncology | 7 | 5 | 71.43 | |
| 11 | Pediatric Intensive Care | 10 | 6 | 60.00 | |
| 12 | Reproductive Medicine | 8 | 7 | 87.50 | |
| 13 | Spine Surgery | 9 | 5 | 55.56 | |
| 14 | Trauma Care | 3 | 2 | 66.67 | |
| 15 | Vitreo Retinal Surgery | 1 | 0 | 0.00 | |

During the year under report Fellowship exit examination was held in May-June 2013 in which 133 candidates appeared and 104 passed.








vii SCREENING TEST FOR FOREIGN MEDICAL GRADUATES:

The Government of India has entrusted the conduct of Screening Test under Screening Test Regulation 2002 for the candidate who have undergone medical training aboard to the National Board.

The test is conducted as per the scheme approved by Hon'ble Supreme Court of India in March and September every year.

During the year 2013-14, 6395 candidates appeared out of which 1065 candidates passed the FMG examination.



Country wise number of applicants for screening test for September 2013-14 is as follows:

| S.NO | COUNTRY | APPEARED | PASSED | PASS % |
|------|----------------|----------|--------|--------|
| 1 | Armenia | 99 | 21 | 21.21 |
| 2 | Bangladesh | 101 | 42 | 41.58 |
| 3 | Belarus | 72 | 9 | 12.50 |
| 4 | Bulgaria | 26 | 4 | 15.38 |
| 5 | China | 2019 | 244 | 12.09 |
| 6 | Czech Republic | - | - | - |
| 7 | Iran | 2 | 1 | 50.00 |
| 8 | Kazakhstan | 162 | 18 | 11.11 |
| 9 | Kyrgyzstan | 312 | 57 | 18.27 |
| 10 | Nepal | 591 | 105 | 17.77 |
| 11 | Nigeria | - | - | - |
| 12 | Pakistan | 9 | 1 | 11.11 |
| 13 | Philippines | 102 | 42 | 41.18 |
| 14 | Poland | 39 | 9 | 23.08 |
| 15 | Romania | 28 | 4 | 14.29 |





| S.NO | COUNTRY | APPEARED | PASSED | PASS % |
|------|-------------------|----------|--------|--------|
| 16 | Russia Federation | 1076 | 192 | 17.84 |
| 17 | UAE | 7 | 2 | 28.57 |
| 18 | Ukraine | 670 | 166 | 24.78 |
| 19 | Uzbekistan | - | - | - |
| 20 | Yemen | - | - | - |
| 21 | Others | 1080 | 148 | 13.70 |
| | TOTAL | 6395 | 1065 | |

viii AIPGMEE (2014 Admission Session):

National Board of Examinations conducted the All India Post Graduate Medical Entrance Examinations for Admission to MD/MS/Post Graduate Diploma Courses 2014.

The National Board of Examination has been aproved by Hon'ble Supreme Court to conduct a competitive entrance examination on All-India Basis for admission to All India 50% quota MD/MS/ Diploma Seats - 2014 Admission Session (except for colleges located in the state of Jammu & Kashmir and Andhra Pradesh). The entrance examination are governed by the rules and regulations specified by the Ministry of Health and Family Welfare/ Directorate General Health Services. Government of India and orders of Hon'ble Courts for entry to 50% All India Quota.

Duration of the courses:

MD/MS: Three years from the date of admission after completion of compulsory rotating internship.

Diploma: Two years from the date of admission after completion of compulsory rotating internship.

The scheme for selection of candidates for admission to All India 50% guota MD/MS/ Diploma Seats -2014 Admission Session shall be applicable to all Medical Colleges/Institutions throughout the country and no Medical College/Institution shall hereafter conduct competitive entrance examination of its own for these seats on all-India basis, except the States of Jammu & Kashmir and Andhra Pradesh which have been excluded by the Hon'ble Supreme Court of India vide their judgement dated 21.07.1986 (Writ Petition (Civil) no.



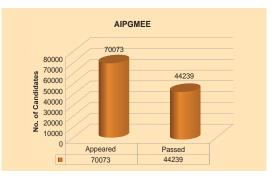


348-352 of 1985 in the matter of Dr. Dinesh Kumar & ORS vs Moti Lal Medical College Allahabad & ORS). Therefore, the students having passed their MBBS examination from any Institution in these two States shall not be eligible to participate in the 50% All India Competitive Entrance Examination for selection of candidates against these seats.

Candidates who are in possession of MBBS degree or Provisional MBBS Pass Certificate recognized as per the provisions of the Indian Medical Council Act 1956 and possessing permanent or provisional registration certificate of MBBS qualification issued by the Medical Council of India or State Medical Council and having completed their one year of internship or likely to complete the internship on or before 31st March 2014, were eligible to apply for AIPGMEE 2014 session through online application system.

The test comprises of 300 multiple choice, single correct response questions in English Language only.

The AIPGMEE 2014 examination was conducted as Computer Base Test (CBT) from 25th November – 6th December, 2013, in 38 cities and 71 test centers across the country. During the year 2013-14, a total of 70073 candidates appeared for the AIPGMEE examination in November - December 2013 out of which 44239 candidates passed the examination.



ix KARNATAKA PGET 2014

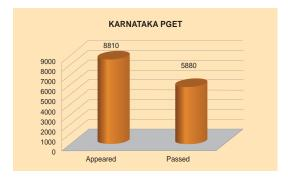
The Karnataka Post Graduate Entrance Test – 2014 (PGET 2014) is the test prescribed for the purpose of determining the eligibility for admission of students to PG Degree and Diploma courses in Medical and Dental subjects for the State Quota seats in Karnataka Government Colleges and Institutions and Karnataka Government Quota seats in Private Medical and Dental Colleges/Institutions and Deemed Universities within the State of Karnataka for the academic year 2014-15.

The test was conducted as computer based test during the testing window i.e. 11th -15th February, 2014 across 11 cities and comprised of 200 Multiple Choices, single correct response questions in English language.





A total of 8810 candidates appeared for the examination out of which 5880 passed the examination.

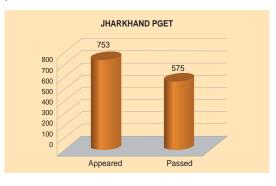


x JHARKHAND PGET 2014

The Post Graduate Entrance Test– 2014 (PGET 2014) is the test prescribed for the purpose of determining the eligibility for admission of students to PG Degree and Diploma courses in Medical subjects for the State Quota seats/ Jharkhand Government Quota seats in Government Medical Colleges/Institutions within the State of Jharkhand, for the academic year 2014-15.

The test was conducted as computer based test during the testing window i.e. 11th -15th February, 2014 and comprised of 200 Multiple Choices, single correct response questions in English language only.

A total of 753 candidates appeared for the examination out of which 575 passed.







2. COUNSELING:

The National Board of Examination is conducting a Single Merit Based Centralized Counseling for admission to various DNB and FNB courses to ensure total transparency, fairness and convenience. As per the NBE guidelines 100% seats under National Board are allotted through the Centralized Counseling to the eligible candidates only through personal appearance. The following counseling sessions have been conducted during the reporting period.

| S. No. | Course & Session | No. Candidates Invited | No. of candidates attended | Total seats offered |
|-----------|---------------------------|---------------------------|----------------------------------|---------------------------|
| 1. | DNB CET – July 2013 | 14937 | 1471 | 743 |
| 2. | DNB PDCET – July 2013 | 1424 | 783 | 555 |
| 3. | DNB PDCET – January 2014 | 1385 | 871 | 1002 |
| 4. | DNB CET SS – January 2014 | 1699 | 710 | 635 |
| 5. | NBE FET – January 2014 | 751 | 335 | 266 |
| 6. | DNB CET – January 2014 | 5997* | 2135* | 1530* |

*Till March 2014









3. REGISTRATION:

The candidate who has opted for a seat in the Centralized Counseling should join the Institute with in the prescribed time from the date of issuance of the allotment letter. It is mandatory that the candidates who have joined the NBE accredited institution through the Centralized Counseling should register with NBE

within one month from the date of joining for their respective DNB/FNB training. A registration number, unique identification number is issued to the eligible candidates for their future correspondence with NBE. The registration status for DNB/FNB Courses during the reporting period is as follows:

| S. No. | Course & Session | No. Seats Allotted | No. of candidates Registered |
|-----------|---------------------------|-----------------------|---------------------------------|
| 1. | DNB CET – July 2013 | 741 | 663 |
| 2. | DNB PDCET – July 2013 | 433 | 417 |
| 3. | DNB PDCET – January 2014 | 736 | 612* |
| 4. | DNB CET SS – January 2014 | 442 | 365* |
| 5. | NBE FET – January 2014 | 202 | 183* |

* Till March, 2014









4. POST DOCTORAL FELLOWSHIP PROGRAMMES:

NBE is providing professional advancement opportunities to medical postgraduates in the form of Fellowship Programmes in 17 sub specialties for further development of skills and competencies in their specialty areas. This 2 year fellowship Programme is specifically tailored to provide advanced training of highest quality and to broaden the educational experience of post graduate medical practitioners.

Well equipped centers, after due procedure have been identified in the concerned specialties for imparting hands on training. Candidates with DNB/MD/MS/ DM/MCH qualification in the concerned specialty are eligible to pursue NBE fellowship training. Selection is based on an entrance test and centralized counseling.

The trainees go through a structured training programme, maintain performance record books and undergo examination at the end of the training. Successful candidates are awarded the fellowship of National Board at the annual convocation. The sub-specialties in which the fellowship Programmes are available along with the number seats during the reporting period is as follows:

| S. No. | Specialty | Total No. of Seats |
|--------|--------------------------------------|--------------------|
| 1 | Cardiac Anaesthesia | 37 |
| 2 | Critical Care Medicine | 72 |
| 3 | Hand and Micro Surgery | 4 |
| 4 | High Risk Pregnancy and Perinatology | 6 |
| 5 | Infectious Disease | 4 |
| 6 | Interventional Cardiology | 24 |
| 7 | Pediatric Gastroenterology | 2 |
| 8 | Minimal Access Surgery | 19 |
| 9 | Pediatric Cardiology | 18 |
| 10 | Pediatric Hemato Oncology | 8 |
| 11 | Pediatric Intensive Care | 12 |
| 12 | Reproductive Medicine | 10 |
| 13 | Spine Surgery | 10 |
| 14 | Trauma Care | 6 |
| 15 | Vitreo Retinal Surgery | 3 |
| 16 | Sports Medicine | 3 |

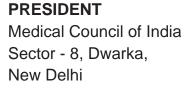




5. ACCREDITATION

| As per the objectives of NBE, an Accreditation committee has been constituted to establish standards and approve the accredited centers of studies which provide adequate facilities for training. The members of the Accreditation committee for 2013-14 are as follows: | | | | |
|---|----------------|--|--|--|
| PROF. K SRINATH REDDY National Board of Examinations Medical Enclave, Ansari Nagar, New Delhi - 110029 | President | | | |
| PROF. P S MAINI Principal Director & Adivser Sciences, Dept. of Orthopedics Surgery, Fortis Group of Hospitals, New Delhi | Vice-President | | | |
| DR (Mrs.) MAHESHWARI SHARMA Batra Hospital & Med. Res,Centre, Tuglakabad Inst. Area, MB Road, New Delhi-110062 | Vice-President | | | |
| DR. R N SALHAN C-1/1233, Vasant Kunj New Delhi | Vice-President | | | |
| PROF. BHABATOSH BISWAS Prof. & HOD, Cardio-Thoracic Surgery Institute of Cardio-Vascular Sciences, Kolkata | Vice-President | | | |
| DR. JAGDISH PRASAD Director General of Health Services, Ministry of Health & Family Welfare, Nirman Bhawan, New Delhi | Member | | | |
| AIR MARSHALL D.P. JOSHI AVSM, PHS DGAFMS, Ministry of Defence, O/o the DGAFMS/DG-ID, 'M' Block, New Delhi | Member | | | |
| DR. C.S. BHASKARAN President, National Academy of Medical Sciences Medical Enclave, Ansari Nagar, New Delhi - 110029 | Member | | | |





DR. DR. J.S. BAJAJ Senior Fellow, NAMS Ansari Nagar. New Delhi-29

PROF. (DR.) BIPIN BATRA Executive Director, NBE

DEPUTY DIRECTOR, NBE

NBE is the prime national level organization that has set a mechanism for imparting teaching and training in the sphere of higher medical education at various hospitals/ institutions in the public or private sector. There are many hospitals/ institutions in the public sector, Armed forces and in private sector all over the country with adequate infrastructure and clinical resources that can be gainfully deployed for PG training. NBE encourages the tapping of this rich clinical resource available in the country for training and teaching in higher medical education. Care is taken to ensure highest quality of a mechanism of training, through inspection, monitoring and review on the basis of guidelines framed by experts.

• NBE grants accreditation for DNB

Member

Member

Member

Member Secretary

courses to hospitals in various Broad and Super specialties. NBE has laid down norms for recognition of hospitals /institutions, which seek to train candidates.

During the year 2013-14, two meetings of the Accreditation committee were held. The committee recommended accreditation to 45 hospitals for Broad specialty, 34 hospitals for Super specialty and 20 hospitals for FNB courses accounting to 96 seats for broad specialty, ¬91 seats for Super specialty (Including 2 seats for direct 6 years course) and 50 seats for FNB courses. Also renewal was granted to 138 hospitals for Broad specialty, 39 hospitals for Super specialty and 32 hospitals for FNB courses accounting to 407 seats for Broad specialty, 133 for Super specialty (Including 26 seats for direct 6 years course) and 117 for FNB courses.





Total seats available in DNB and FNB Courses for the year 2013-14: 1314 (Including 420 DNB- Post Diploma (Secondary) Seats)

i. Total Number of NBE Accredited Seats during 2013-14

| Primary Seats (Broad) | 1930 |
|---------------------------|------|
| Secondary Seats (Diploma) | 1466 |
| Super Specialty Seats | 0605 |
| Fellowship (FNB) Seats | 0234 |
| Total | 4235 |





ii. List of Specialties

| Broad Specialties Course Duration: Three Years (Post MBBS) | Super Specialties Course Duration: Three Years (Post MD/MS/DNB) & Six Years (Post MBBS) | Fellowship Programmes Course Duration: Two Years |
|--|--|---|
| Anesthesiology* Anatomy Biochemistry Dermatology & Venereology* Emergency Medicine Family Medicine Field Epidemiology Forensic Medicine General Medicine General Surgery Health Administration including Hospital Administration* Immunohematology & Transfusion Medicine Maternal and Child Health Microbiology Nuclear Medicine* Obstetrics & Gynecology* Ophthalmology* Orthopedic Surgery* Otorhinolaryngology (ENT)* Pediatrics* Pathology Physical Medicine and Rehabilitation* Physiology Psychiatry* Radio Diagnosis* Radio Therapy* Rural surgery Social and Preventive Medicine | Cardio Thoracic Surgery Cardio Thoracic Surgery (Direct 6 Years Course) Cardiology Endocrinology Gastroenterology Genito Urinary Surgery (Urology) Medical Oncology Neonatology Neonatology Neonatology Neonatology Neuro Surgery Neuro Surgery (Direct 6 Years Course) Neurology Neurology Pediatric Surgery (Direct 6 Years Course) Peripheral Vascular Surgery Plastic Surgery (Direct 6 Years Course) Plastic Surgery (Direct 6 Years Course) Plastic Surgery (Direct 6 Years Course) Plastic Surgery (Direct 6 Years Course) Rheumatology Surgical Gastroenterology Surgical Oncology Hematology Surgery | Cardiac Anaesthesia Critical Care Medicine Hand & Micro Surgery High Risk Pregnancy & Perinatology Interventional Cardiology Infectious Disease Laboratory Medicine Minimal Access Surgery Pediatric Cardiology Pediatric Hemato Oncology Pediatric Intensive Care Reproductive medicine Spine Surgery Trauma Care Vitreo Retinal Surgery Paediatric Gastroenterology Sports Medicine |





III. Recently launched NBE Programmes (during 2013-2014)

| DNB- Broad Specialty | Emergency Medicine |
|----------------------|---|
| DNB- Super Specialty | Thoracic Surgery |
| NBE Fellowship | Sports Medicine Pediatric Gastroenterology |

IV. State wise accreditation status for the year 2013-14

| | | Broad Sp | ecialty | Super Sp | pecialty | Fellowship | |
|------------------------|-----------------------------|---------------------|---------------------------|---------------------|---------------------------|---------------------|---------------------------|
| State | Nature of Application | No. of Hospitals | Total Seats granted | No. of Hospitals | Total Seats granted | No. of Hospitals | Total Seats granted |
| Andhra Pradesh | Renewal Fresh | 14 07 | 44 17 | 05 06 | 16 15 | 02 03 | 07 07 |
| Assam | Renewal Fresh | 01 01 | 02 01 | | | | |
| Bihar | Renewal Fresh | 02 | 05 | | | | |
| Chandigarh | Renewal Fresh | 01 | 04 | | | | |
| Chandigarh | Renewal | 02 02 | 04 03 | | | | |
| Delhi | Renewal | 17 05 | 68 07 | 09 06 | 37 15 | 06 04 | 39 12 |
| Gujarat | Renewal | 04 02 | 08 04 | 02 | 07 | | |
| Haryana | Renewal | 02 03 | 03 | 01 | 20 | 01 | 09 |
| Jammu & Kashmir | Renewal | | | | | | |
| Jharkhand | Renewal | 01 | 01 | | | 01 | 02 |
| Karnataka | Renewal | 15 04 | 46 | 03 | 23 12 | 02 | 17 03 |
| Kerala | Renewal | 12 04 | 40 07 | 02 03 | 03 | 01 02 | 03 01 03 |
| Madhya | Renewal | 02 | 04 | | | 01 | 01 |
| Pradesh Maharashtra | Fresh Renewal | 27 | 79 | 08 | 14 | 01 | 02 16 |
| Manipur | Fresh Renewal | 08 01 | 20 02 | 03 | 04 | 02 | 04 |
| | Fresh Renewal | 01 | 01 | | | | |
| Meghalaya | Fresh | | | | | | |





| | | Broad Sp | ecialty | Super Specialty | | Fellow | ship |
|---------------|-----------------------------|---------------------|---------------------------|---------------------|---------------------------|---------------------|---------------------------|
| State | Nature of Application | No. of Hospitals | Total Seats granted | No. of Hospitals | Total Seats granted | No. of Hospitals | Total Seats granted |
| Mizoram | Renewal | | | | | | |
| Mizoram | Fresh | | | | | | |
| Nagaland | Renewal | | | | | | |
| Inagalariu | Fresh | | | | | | |
| Orissa | Renewal | 01 | 02 | | | | |
| 011554 | Fresh | | | 01 | 01 | 01 | 02 |
| Puducherry | Renewal | | | | | | |
| Fuducitetty | Fresh | | | | | | |
| Punjab | Renewal | 03 | 06 | | | | |
| Fuljab | Fresh | 01 | 02 | 01 | 01 | 01 | 03 |
| Rajasthan | Renewal | 06 | 15 | | | | |
| Rajasinan | Fresh | 01 | 01 | 01 | 03 | 01 | 02 |
| Sikkim | Renewal | | | | | | |
| JIKKIIII | Fresh | | | | | | |
| Tamil Nadu | Renewal | 18 | 48 | 06 | 23 | 09 | 30 |
| Tarriir Nauu | Fresh | 03 | 04 | | 07 | 01 | 01 |
| Uttar Pradesh | Renewal | 03 | 17 | 02 | 02 | | |
| | Fresh | 01 | 04 | | | | |
| West Bangal | Renewal | 06 | 12 | 02 | 08 | 03 | 06 |
| West Bengal | Fresh | 02 | 06 | 03 | 05 | | |





6. TRAINING & MONITORING

- i. **Continuing Medical Education** Programme/ Workshops: National Board of Examinations in order to undertake capacity building and strengthening of the Post Graduate Medical Education in the country regularly conducts Continuing Professional Development programmes in the form of Continuing Medical Education Programme/ Workshops/seminars for post graduate trainees, faculty and specialists/ consultants and practicing professionals to keep their knowledge and skills abreast with the recent advances and to maintain and improve their performance standards. During the year under report, a total of 48 CME's/ Workshops were conducted by NBE.
- Clinical Workshops/ CME's: NBE conducts workshops in various clinical disciplines for enhancing expertise of candidates in modern and evidence based practices for patient care and clinical management. During the year under report, 11 such clinical workshops were conducted across the country as follows:
- Evolving Paradigms In Diabetes Mellitus, Bangalore Baptist Hospital, Bangalore

- Current Practices in Cardiology, NBE, Dwarka, Delhi
- ENDOSURG 2014, AIIMS, Delhi
- Current Practices in Pediatrics, NBE, Dwarka, Delhi
- Pediatric PG-CME, SGRH, Delhi And LHMC, Delhi
- Current Trends In Neonatology, Hotel Country Inn, Ghaziabad
- Current Practices In Cardiology, GB Pant Hospital, Delhi
- Communication Skills In Healthcare, India International Centre, New Delhi
- Current Clinical Practices In Infectious Disease. NBE, Dwarka, Delhi
- Workshops on Research Methodology - NBE considers research as an integral part of DNB training. With the aim to strengthen research and facilitate capacity building in research methodology. NBE periodically conducts workshops on research methodology protocol writing and thesis writing. NBE has entered into strategic partnerships with leading medical and research institutions in the country for delivery of these



workshops. During 2013-14, 36 workshops on "Thesis Research & Protocol writing" were organized all over the country for the trainees.

- Knowledge Assessment: NBE also conducts knowledge assessment based workshops aimed at developing comprehensive expertise of candidates in writing theory exam. A workshop on the topic "How to prepare for DNB Medicine theory & practical examination" was organized with engagement of various experts on 8th- 9th July, 2013 at St. John's Medical College Hospital, Bangalore
- ii E-learning-
- Satellite Education: Satellite based interactive sessions were conducted using television broadcast on Gyan Darshan Channel every Thursday. In the year 2013-14 approximately 205 Teleconferencing sessions were conducted by National Board of Examinations delivering a broadcast of 171 hours of programme. These sessions provide two way audio communication and one-way video communication between the faculty and the DNB students and it is also available on DTH Platform.
- Gyan Vani (Radio FM): NBE also conducts interactive sessions on FM Radio every Thursday on Radio Gyan Vani. This transmission is available

all over India. The Radio sessions provide an economical and convenient access for the Post Graduate trainees across various hospitals to eminent faculty members and to various important topics of the curriculum. During the year 2013-14, 35 sessions were held delivering 35 hours of programme.

- iii Learning Material (DVD/CD): NBE has also set up a repository of electronic, content covering 15 specialties available in various volumes in the form of DVD's. These cover a wide range of issues as a part of the Post Graduate curriculum for modern medicine from common topics to esoteric areas of knowledge which otherwise are not easily available as learning resource. During this year a total of 502 volumes of DVDs were made available to the medical institutes and post graduate candidates.
- iv Local Appraisal: The purpose of local appraisal is to further improve the quality of training, assess the training infrastructure for the DNB candidates and also assist the local institutions to develop into ac enter of academic excellence. This would further add value to the services being rendered in these accredited hospitals/institutions. During the year 2013-14, 1511 assessors were





appointed for the appraisal of hospitals/ medicals institutions across the country. Feedback on shortcomings observed and suggestions for further improvement were also communicated to the concerned hospitals and DNB Trainees for further improvement.

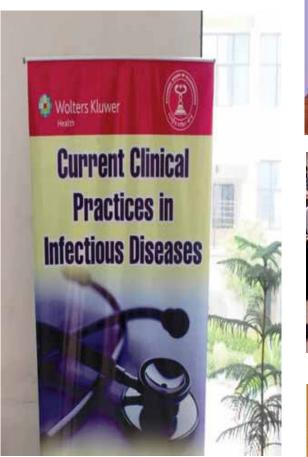
v SMS Alert: NBE is sending latest information regarding Exam/ Counseling/CME/ Results and other official activities to its registered candidates/experts through SMS Alert Service. SMS Alerts were sent to 1405462 mobile numbers on various activities.

vi Electronic Communication: NBE is sending latest information regarding the CME Program/ Workshop/ Telecalling to all hospitals and candidates through periodic email also.





CME/Workshops at a Glance







currently holds the high office of Commandant, Research et-Referral Army Hospital, New Delhi. A nephrologist internationally-known for his astute-clinical acumen, General Narula has been the Head, Department of Medicine, Command Hospital, Lucknow and the Armed Forces Medical College, Pune. His published works include neveral nearch and review articles in both microil of International Hospital







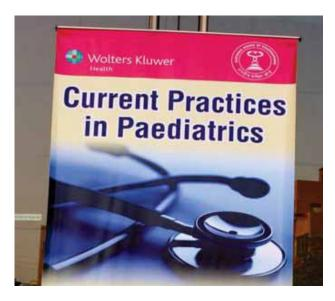





FACULTY DEVELOPMENT















7. THESIS & RESEARCH

(i) THESIS

As per NBE norms, writing a thesis is essential for all DNB candidates towards partial fulfillment of eligibility for award of DNB degree certificate.

Research forms an integral part of the education programme for all candidates registered with NBE. The Basic aim of requiring the candidates to write a thesis/dissertation is to familiarize them with research methodology. The members of the faculty guiding the thesis/dissertation work for the candidate to ensure that the subject matter selected for the Thesis /dissertation is feasible, economical and original.

DNB candidates are required to submit their thesis before the cut off date which shall be 30th June of same year for candidates appearing for their scheduled December final theory examination. Similarly candidates who shall be appearing in their scheduled June DNB final examination shall be required to submit their thesis by 31st of preceding December.

Total 3049 Thesis received in the section during this period.

| Accepted | 2727 |
|------------------|------|
| Under Assessment | 31 |
| Modification | 271 |
| Deficient | 20 |
| Total | 3049 |



Thesis processing status



| | | THESIS PROCESSING STATUS | | | | |
|-----|--|--------------------------|-----------------------------|------------|------------|-------|
| Sr. | | Modified | Modified Thesis | Thesis | Under | Total |
| No. | | Thesis | Received & Under | Assessment | Assessment | |
| | | Awaited | Assessment | Completed | | |
| 1 | Anesthesiology | 19 | 11 | 340 | 0 | 370 |
| 2 | Biochemistry | 0 | 0 | 2 | 0 | 2 |
| 3 | Cardio Thoracic Surgery | 0 | 0 | 1 | 0 | 1 |
| 4 | Cardiology | 3 | 3 | 49 | 0 | 55 |
| 5 | Dermatology & Venereology | 1 | 1 | 41 | 0 | 43 |
| 6 | Endocrinology | 0 | 0 | 3 | 0 | 3 |
| 7 | Family Medicine | 9 | 2 | 104 | 0 | 115 |
| 8 | Gastro Intestinal Surgery | 0 | 0 | 0 | 0 | 0 |
| 9 | Gastroenterology | 2 | 0 | 16 | 0 | 18 |
| 10 | General Medicine | 16 | 6 | 258 | 1 | 281 |
| 11 | General Surgery | 10 | 6 | 169 | 0 | 185 |
| 12 | Genito Urinary Surgery | 0 | 0 | 43 | 0 | 43 |
| 13 | Health Administration Including Hospital Administration | 0 | 1 | 4 | 0 | 5 |
| 14 | Hematology | 0 | 0 | 1 | 0 | 1 |
| 15 | Medical Oncology | 1 | 0 | 6 | 0 | 7 |
| 16 | Microbiology | 0 | 0 | 3 | 0 | 3 |
| 17 | Neonatology | 1 | 1 | 14 | 0 | 16 |
| 18 | Nephrology | 0 | 0 | 27 | 0 | 27 |
| 19 | Neuro Surgery | 1 | 0 | 27 | 2 | 30 |
| 20 | Neurology | 0 | 0 | 16 | 0 | 16 |
| 21 | Nuclear Medicine | 1 | 0 | 24 | 0 | 25 |
| 22 | Obstetrics & Gynecology | 12 | 13 | 357 | 0 | 382 |
| 23 | Ophthalmology | 5 | 11 | 201 | 5 | 222 |
| 24 | Orthopedic Surgery | 20 | 7 | 266 | 1 | 294 |
| 25 | Otorhinolaryngology | 4 | 1 | 78 | 0 | 83 |
| 26 | Pathology | 2 | 0 | 34 | 0 | 36 |
| 27 | Pediatric Surgery | 4 | 1 | 1 | 0 | 6 |
| 28 | Pediatrics | 26 | 10 | 306 | 0 | 342 |
| 29 | Peripheral Vascular Surgery | 0 | 0 | 4 | 0 | 4 |
| 30 | Physical Medicine & Rehabilitation | 0 | 0 | 7 | 0 | 7 |
| 31 | Plastic Surgery | 0 | 0 | 10 | 0 | 10 |
| 32 | Psychiatry | 1 | 0 | 38 | 0 | 39 |
| 33 | Radio Diagnosis | 9 | 7 | 218 | 0 | 234 |
| 34 | Radio Therapy | 4 | 0 | 29 | 0 | 33 |
| 35 | Respiratory Diseases | 0 | 0 | 68 | 0 | 68 |
| 36 | Rheumatology | 0 | 0 | 2 | 0 | 2 |
| 37 | Rural Surgery | 0 | 0 | 2 | 0 | 2 |
| 38 | Social and Preventive Medicine | 1 | 1 | 1 | 0 | 3 |
| 39 | Surgical Gastroenterology | 1 | 0 | 22 | 0 | 23 |
| 40 | Surgical Oncology | 0 | 0 | 12 | 0 | 12 |
| 41 | Immunohematology & Trans Fusion Medicine | 0 | 0 | 1 | 0 | 1 |
| | Total | 153 | 82 | 2805 | 09 | 3049 |
| | Iotai | 153 | 82 | 2805 | 09 | 304 |





| | Outcome of the Thesis Processing | | | | | | | | |
|------------|--|---------------------|-------------|--------------|-------|--|--|--|--|
| | | OUTCO | ME OF ASSES | SMENT | | | | | |
| Sr. No. | Specialty | Under Assessment | Accepted | Modification | Total | | | | |
| 1 | Anesthesiology | 0 | 340 | 30 | 370 | | | | |
| 2 | Biochemistry | 0 | 2 | 0 | 2 | | | | |
| 3 | Cardio Thoracic Surgery | 0 | 1 | 0 | 1 | | | | |
| 4 | Cardiology | 0 | 49 | 6 | 55 | | | | |
| 5 | Dermatology & Venereology | 0 | 41 | 2 | 43 | | | | |
| 6 | Endocrinology | 0 | 3 | 0 | 3 | | | | |
| 7 | Family Medicine | 0 | 104 | 11 | 115 | | | | |
| 8 | Gastro Intestinal Surgery | 0 | 0 | 0 | 0 | | | | |
| 9 | Gastroenterology | 0 | 16 | 2 | 18 | | | | |
| 10 | General Medicine | 1 | 258 | 22 | 281 | | | | |
| 11 | General Surgery | 0 | 169 | 16 | 185 | | | | |
| 12 | Genito Urinary Surgery | 0 | 43 | 0 | 43 | | | | |
| 13 | Health Administration Including Hospital Administration | 0 | 4 | 1 | 5 | | | | |
| 14 | Hematology | 0 | 1 | 0 | 1 | | | | |
| 15 | Medical Oncology | 0 | 6 | 1 | 7 | | | | |
| 16 | Microbiology | 0 | 3 | 0 | 3 | | | | |
| 17 | Neonatology | 0 | 14 | 2 | 16 | | | | |
| 18 | Nephrology | 0 | 27 | 0 | 27 | | | | |
| 19 | Neuro Surgery | 2 | 27 | 1 | 30 | | | | |
| 20 | Neurology | 0 | 16 | 0 | 16 | | | | |
| 21 | Nuclear Medicine | 0 | 24 | 1 | 25 | | | | |
| 22 | Obstetrics & Gynecology | 0 | 357 | 25 | 382 | | | | |
| 23 | Ophthalmology | 5 | 201 | 16 | 222 | | | | |
| 24 | Orthopedic Surgery | 1 | 266 | 27 | 294 | | | | |
| 25 | Otorhinolaryngology | 0 | 78 | 5 | 83 | | | | |
| 26 | Pathology | 0 | 34 | 2 | 36 | | | | |
| 27 | Pediatric Surgery | 0 | 1 | 5 | 6 | | | | |
| 28 | Pediatrics | 0 | 306 | 36 | 342 | | | | |
| 29 | Peripheral Vascular Surgery | 0 | 4 | 0 | 4 | | | | |
| 30 | Physical Medicine & Rehabilitation | 0 | 7 | 0 | 7 | | | | |
| 31 | Plastic Surgery | 0 | 10 | 0 | 10 | | | | |
| 32 | Psychiatry | 0 | 38 | 1 | 39 | | | | |
| 33 | Radio Diagnosis | 0 | 218 | 16 | 234 | | | | |
| 34 | Radio Therapy | 0 | 29 | 4 | 33 | | | | |
| 35 | Respiratory Diseases | 0 | 68 | 0 | 68 | | | | |
| 36 | Rheumatology | 0 | 2 | 0 | 2 | | | | |
| 37 | Rural Surgery | 0 | 2 | 0 | 2 | | | | |
| 38 | Social and Preventive Medicine | 0 | 1 | 2 | 3 | | | | |
| 39 | Surgical Gastroenterology | 0 | 22 | 1 | 23 | | | | |
| 40 41 | Surgical Oncology Immunohematology & Trans Fusion | 0 | 12 | 0 | 12 | | | | |
| | Medicine | 0 | 1 | 0 | 1 | | | | |
| | Total | 9 | 2805 | 235 | 3049 | | | | |



(ii) **PROTOCOL**

The protocol for a research proposal is a study plan, designed to describe the objectives, background, methodology, organization, the participants, interventional procedures and assessment tools of the trial.

Preparation of the Thesis Protocol by the candidate helps him in understanding the ongoing research activities in his area of interest. Further it helps in creating practical exposure to research and hence it bridges the gap between clinical practice and biomedical research.

As per NBE prescribed guidelines candidate should submit thesis protocol within 3 months of joining DNB institute. The candidate should refer to the Thesis Protocol Guidelines as provided by NBE for writing protocols.

During the Year 2013-14, 1948 fresh protocols were received for assessment out of which 853 have been assessed.

| Protocol Status | No. of Protocols | Percent |
|---|------------------|---------|
| Fresh Protocol Approved | 306 | 35.87 |
| Fresh Protocol Approved with Modification | 258 | 30.24 |
| Fresh Protocol Incomplete | 234 | 27.43 |
| Fresh Protocol Not Approved | 55 | 6.44 |



|



| | Outco | ome of The | esis Protocol Pr | ocessing St | tatus | |
|------------|---------------------------|------------|--------------------------------|-------------|-----------------|--|
| Sr. No. | Specialty | Approved | Approved with Modifications | Incomplete | Not Approved | Total no. of Protocols evaluated |
| 1 | Anesthesia | 31 | 32 | 29 | 2 | 94 |
| 2 | Cardiology | 13 | 5 | 7 | 5 | 30 |
| 3 | CTS | 1 | 1 | 1 | 3 | 6 |
| 4 | DVL | 3 | - | 1 | - | 4 |
| 5 | Endocrinology | - | - | 3 | 1 | 4 |
| 6 | ENT | 9 | 7 | 3 | 1 | 20 |
| 7 | Family Medicine | 5 | 3 | 1 | - | 9 |
| 8 | Gastroenterology | 8 | 5 | 4 | 1 | 18 |
| 9 | General Medicine | 12 | 8 | 9 | | 29 |
| 10 | General Surgery | 4 | 5 | 10 | 7 | 26 |
| 11 | Hematology | - | - | - | - | - |
| 12 | Hospital Administration | - | - | - | - | - |
| 13 | Medical Oncology | 1 | 3 | 4 | 1 | 9 |
| 14 | Microbiology | | - | - | - | - |
| 15 | Neonatology | 1 | 3 | 1 | - | 5 |
| 16 | Nephrology | 7 | 4 | 6 | - | 17 |
| 17 | Neuro Surgery | 5 | 2 | 4 | 1 | 12 |
| 18 | Neurology | 2 | 3 | 2 | - | 7 |
| 19 | Nuclear Medicine | 7 | 2 | 2 | - | 11 |
| 20 | OBG | 46 | 38 | 23 | 12 | 119 |
| 21 | Ophthalmology | 23 | 25 | 26 | 6 | 80 |
| 22 | Orthopedics | 19 | 16 | 24 | 3 | 62 |
| 23 | Paediatric Cardiology | - | - | - | - | - |
| 24 | Paediatric Surgery | - | - | - | - | - |
| 25 | Pediatrics | 29 | 43 | 15 | 3 | 90 |
| 26 | Pathology | 14 | 6 | 10 | | 30 |
| 27 | Plastic Surgery | 3 | 2 | 2 | - | 7 |
| 28 | PMR | 1 | 1 | 1 | - | 3 |
| 29 | PVS | - | 2 | 2 | - | 4 |
| 30 | Psychiatry | 6 | 1 | 5 | 3 | 16 |
| 31 | Radio Diagnosis | 34 | 11 | 15 | 2 | 62 |
| 32 | Radiotherapy | 2 | 3 | 2 | - | 7 |
| 33 | Respiratory Medicine | 5 | 3 | 3 | 1 | 12 |
| 34 | Rheumatology | - | - | - | 2 | 2 |
| 35 | Rural Surgery | - | - | 1 | - | 1 |
| 36 | SPM | - | 1 | 1 | - | 2 |
| 37 | Surgical Gastroenterology | 2 | 4 | 1 | - | 7 |
| 38 | Surgical Oncology | 6 | 7 | 6 | 1 | 19 |
| 39 | Transfusion Medicine | - | 1 | - | - | 1 |
| 40 | Urology | 7 | 11 | 10 | - | 28 |





VI. NBE WELFARE FUND REPORT 2013-14

NBE welfare Fund was created and registered under Societies Registration Act XXI of 1860 dated 03.01.2012 located at 'NBE Campus Sector – 9, PSPArea, Dwarka, New Delhi.

A Governing Committee for the NBE Welfare Fund has been constituted comprising of various members as per rules and regulations, to look after and manage the activities of the NBE Welfare Fund.

The main objectives of the fund are as follow:

a. To undertake welfare activities for all stakeholders

b. To achieve optimal utilization of available resources for Welfare activities

c. To organize events/meetings/ symposiums for common objectives

d. To promote health and welfare of all members/ stakeholders

e. To promote literary and educational awareness in the members

f. To promote development activities for mutual benefit of all stakeholders

g. To be prepared for any eventuality like mishap/sudden illness/ unexpected disability or death of any stakeholders. During the year 2013-14, the following activities have been undertaken by the NBE Welfare Fund:

a. Membership as General Members, Associate Members and Affiliate Members were renewed

b. Two new committees under the NBE Welfare Fund were constituted namely:

i. General Welfare Committee

ii. Sports Committee

Existing committees are as follows:

iii. Loan and Advance Committee

iv. Finance Committee

v. Socio Cultural Committee

vi. Mess & Management Committee

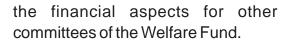
vii. Committee for Housing Society

c. Various committees as above, performed their respective activities:

i. Loan and Advance Committee: Loan facility for various purposes were provided to the members at optimal interest rate

ii. Finance Committee: Books of accounts and Annual Balance Sheet were prepared for the NBE Welfare Fund. The committee also managed





iii. Socio Cultural Committee: Social meets were organized on various national festivals & other occasions


iv. Mess & Management Committee: the Mess Committee looked after the day to day operations of Mess facility for officials/examiners & stakeholders

v. Committee for Housing Society: Expression of Interest (EOI) were received from the members interested in the Housing scheme and prospective locations were identified

vi. General Welfare Committee: Education subsidy for the children of NBE employees were provided vii. Sports Committee: NBE Fitness Centre was operationalized on 1st April, 2014 for NBE employees. Membership form specifying the Terms & conditions for using fitness center were circulated and members were inducted.

Financial Statements of NBE Welfare Fund for the year 2013-14 were approved on 26th June 2014 and audited on 10/09/2014. The NBE Welfare Fund in near future is planning to take many initiatives towards health promotion of the members, expansion of finance facilities, finalization of the Housing Scheme and expand the Fitness Centre facilities etc









VII. STATEMENT OF ACCOUNTS





NATIONAL BOARD OF EXAMINATIONS Annual Accounts : 2013-14 Index

Description SI. No. Page No. **BALANCE SHEET INCOME & EXPENDITURE ACCOUNT RECEIPT & PAYMENT ACCOUNT** SCHEDULE :1- CORPUS/ CAPITAL FUND SCHEDULE :2- RESERVES & SURPLUS SCHEDULE :3- EARMARKED/ ENDOWMENT FUNDS SCHEDULE : 4- SECURED LOANS AND BORROWINGS SCHEDULE :5- UNSECURED LOANS AND BORROWINGS SCHEDULE :6- DEFERRED CREDIT LIABILITIES SCHEDULE :7- CURRENT LIABILITIES AND PROVISIONS SCHEDULE :8- FIXED ASSETS SCHEDULE :9- INVESTMENTS FROM EARMARKED/ ENDOWMENT FUNDS SCHEDULE :10- INVESTMENTS - OTHERS SCHEDULE :11- CURRENT ASSETS, LOANS, ADVANCES ETC: A. CURRENTS ASSETS B. LOANS, ADVANCES AND OTHER ASSETS SCHEDULE :12- INCOME FROM SALES/ SERVICES SCHEDULE :13- GRANTS/ SUBSIDIES SCHEDULE :14- FEES/ SUBSCRIPTIONS SCHEDULE :15- INCOME FROM INVESTMENTS SCHEDULE :16- INCOME FROM ROYALTY, PUBLICATION ETC. SCHEDULE :17- INTEREST EARNED SCHEDULE :18- OTHER INCOME SCHEDULE :19- INCREASE/ (DECREASE) IN STOCK OF FINISHED GOODS & WIP SCHEDULE : 20- ESTABLISHMENT EXPENSES SCHEDULE :21- OTHER ADMINISTRATIVE EXPENSES SCHEDULE :22- EXPENDITURES ON GRANTS/ SUBSIDIES ETC. SCHEDULE :23- INTEREST SCHEDULE :24- SIGNIFICANT ACCOUNTING POLICIES

SCHEDULE :25- NOTES TO THE ACCOUNTS





| | | | (Amount in `) |
|---|----------|---------------------|----------------------|
| Corpus/Capital Fund and Liabilities | Schedule | Current Year | Previous Year |
| CORPUS/CAPITAL FUND AND LIABILITIES | 1 | 1,463,163,494 | 935,492,247 |
| RESERVES AND SURPLUS | 2 | 358,847,781 | 454,723,421 |
| EARMARKED/ENDOWMENT FUNDS | 3 | 1,771,801 | 1,625,081 |
| SECURED LOANS AND BORROWINGS | 4 | - | - |
| UNSECURED LOANS AND BORROWINGS | 5 | - | - |
| DEFERRED CREDIT LIABILITIES | 6 | - | - |
| CURRENT LIABILITIES AND PROVISIONS | 7 | 451,477,044 | 154,520,076 |
| TOTAL | | 2,275,260,119 | 1,546,360,825 |
| ASSETS | | | |
| FIXED ASSETS | 8 | 789,134,884 | 198,972,063 |
| INVESTMENTS -FROM EARMARKED /ENDOWMENT FUNDS | 9 | 1,764,880 | 1,620,000 |
| INVESTMENTS-OTHERS | 10 | 1,420,356,378 | 1,299,066,439 |
| CURRENT ASSETS, LOANS ADVANCES, ETC | 11 | 64,003,977 | 46,702,323 |
| TOTAL | | 2,275,260,119 | 1,546,360,825 |
| SIGNIFICANT ACCOUNTING POLICIES | 24 | (enclosed) | |
| CONTINGENT LIABILITIES AND NOTES ON ACCOUNTS | 25 | (enclosed) | |

Date: 25.06.2014 Place: New Delhi (Sukh Varsha) S.O. Accounts (S.C. Bhutani) A.D. Accounts (B.N. Khatri) Deputy Director (Dr. Anurag Agarwal) Addl. Director (Dr. Bipin Batra) Executive Director





FORM OF FINANCIAL STATEMENTS (NON-PROFIT ORGANISATIONS) Name of Entity : National Board of Examinations, Ansari Nagar, New Delhi-29 Autonomous Body of Ministry of Health & Family Welfare, Govt. of India

INCOME & EXPENDITURE FOR THE YEAR ENDED 31ST MARCH, 2014

(Amount in `)

| | | | (Anount in |
|---|----------|--|---|
| INCOME | Schedule | Current Year | Previous Year |
| Income from Sales/ Services | 12 | - | - |
| Grants/ Subsidies | 13 | - | 4,025,000 |
| Fees/ Subscriptions | 14 | 841,755,231 | 898,451,857 |
| Income from Investments | 15 | - | - |
| Income from Royalty & publication | 16 | 340,207 | 2,907,400 |
| Interest Earned | 17 | 117,017,971 | 102,640,065 |
| Other Income | 18 | 386,000 | - |
| Increase/ (decrease) in stock of Finished goods and works-in-progress | 19 | - | - |
| TOTAL (A) | | 959,499,409 | 1,008,024,322 |
| EXPENDITURE | | | |
| Establishment Expenses | 20 | 126,727,232 | 55,302,970 |
| Other Administrative Expenses, etc. | 21 | 391,040,449 | 337,920,790 |
| Expenditure on Grants, Subsidies, etc. | 22 | - | - |
| Interest | 23 | - | - |
| Depreciation (Net Total at the year end - corresponding to Schedule 8) | | 9,936,122 | 11,367,526 |
| TOTAL (B) | | 527,703,803 | 404,591,286 |
| Balance being excess of income over expenditures (A-B) | | 431,795,606 | 603,433,036 |
| Transfer to Special Reserve | | - | 454,723,421 |
| Transfer to / from General Reserve | | | |
| BALANCE BEING SURPLUS /(DEFICIT) CARRIED TO CORPUS/ CAPITAL FUND | | 431,795,606 | 148,709,615 |
| SIGNIFICANT ACCOUNTING POLICIES | 24 | | |
| CONTINGENT LIABILITIES AND NOTES | | | |
| ON ACCOUNTS | 25 | | |
| TOTAL | | 959,499,409 | 1,008,024,322 |
| | | Dr. Anurag Agarwal) Additional Director | (Dr. Bipin Batra) Executive Director |

(Amount in ₹)

| RECEIPTS | Current Year | Previous Year | PAYMENT | | Current Year | Previous Year |
|--|--------------------------------|---------------------------------|---|---|---|----------------------|
| I. OPENING BALANCES: | | | I EXPENSES | | | |
| Franking and postage | 118,828 | 73,869 | Administrative expenses | | 459,351,475 | 384,687,752 |
| Cash in hand | 48,479 | 93,676 | II INVESTMENT AND DEPOSITS MADE DURING THE YEAR | SITS MADE DURING THE | rear | |
| Bank Balances | | | Out of Earmarked/ Endowme | Out of Earmarked/ Endowment Funds (Annual Prize Fund) | 1,764,880 | 1,620,000 |
| Andhra bank | 4,497 | ' | Out of Own Funds (Investments- FDR) | nts- FDR) | 1,815,676,978 1,273,347,454 | 1,273,347,454 |
| Indian bank | 10,366,616 | 50,744,657 | III EXPENDITURES ON FIXED ASSETS | ED ASSETS | | |
| AXIS BANK | 10,619,360 | 122,226 | Purchase of Fixed Assets | | 2,898,481 | 12,185,313 |
| II GRANT-IN-AID RECD FROM MINISTRY | • | 4,375,000 | Capital work in progress | | 597,200,462 | |
| III INTEREST RECEIVED | | | IV SECURITY DEPOSIT | | - | 17,145,500 |
| On Bank Deposits | 117,164,691 | 102,843,287 | V OTHER PAYMENTS | | 69,721,621 | 173,764,980 |
| IV OTHER INCOME | | | VI CLOSING BALANCES | | | |
| Fee received during the year | 885,644,938 | 914,478,957 | Franking and postage | | 130,259 | 118,828 |
| V SECURITY DEPOSIT REFUND RECEIVED | 17,131,500 | • | Cash in hand | | 616,889 | 48,479 |
| VI ANY OTHER RECEIPT | | | Bank Balances | | | |
| Loans & Advances | 3,756,627 | 57,929,658 | Andhra bank | | 27,402 | 4,497 |
| NBE Welfare Fund | - | 50,000 | Indian bank | | 37,002,859 | 10,366,616 |
| Indian Bank | | 80,000,000 | Axis bank | | 16,780,852 | 10,619,360 |
| Earnest Money Received | 95,000 | 280,000 | | | | |
| Security Received | 350,000 | • | | | | |
| GPF Subscription Received | 117,000 | 1 | | | | |
| VIII INVESTMENT AND DEPOSITS MATURED DURING THE YEAR | 3 THE YEAR | | | | | |
| Out of Earmarked/ Endowment Funds (Annual Prize Fund) | 1,620,000 | 1,451,252 | | | | |
| Out of Own Funds (Investments- FDR) | 1,694,387,039 | 671,466,197 | | | | |
| IX BANK ACCOUNT | | | | | | |
| Indian bank (Cheques issued but not presented) | 259,747,583 | 1 | | | | |
| TOTAL | 3,001,172,158 | 3,001,172,158 1,883,908,779 | TOTAL | | 3,001,172,158 1,883,908,779 | 1,883,908,779 |
| Date: 25.06.2014 (Sukh Place: New Delhi S.O. <i>i</i> | (Sukh Varsha) S.O. Accounts | (S.C. Bhutani) A.D. Accounts | (B.N. Khatri) (Deputy Director | (Dr. Anurag Agarwal) Addl. Director | (Dr. Bipin Batra) Executive Director | (I) tor |
| | | | | | | |





l





(Amount in `)

| | Curre | nt Year | Previou | s Year |
|--|-------------|---------------|-------------|-------------|
| SCHEDULE 1-CORPUS/ CAPITAL FUND: | | | | |
| Balance as the beginning of year | | 935,492,247 | | 786,432,632 |
| Add: Excess of Income/(Expenditures) | 431,795,606 | | 148,709,615 | |
| Grant in Aid | - | | 350,000 | |
| Transfer From Special reserve | 95,875,640 | 527,671,246 | | 149,059,615 |
| Add/(Deduct): Balance of net income/(expendence) | nditure) | | | |
| BALANCE AS THE YEAR - END | | 1,463,163,494 | | 935,492,247 |

(Amount in `)

| | | | (| Amount in |
|-----------------------------------|-------------|-------------|-------------|-------------|
| | Curren | nt Year | Previou | is Year |
| SCHEDULE 2-RESERVES AND SURPLUS: | | | | |
| 1. Capital Reserve: | | | | |
| As per last Account | - | - | - | - |
| Addition during the year | - | - | - | - |
| Less: Deductions during the year | - | - | - | - |
| 2. Revaluation Reserve: | | | | |
| As per last Account | - | - | - | - |
| Addition during the year | - | - | - | - |
| Less: Deductions during the year | - | - | - | - |
| 3. Special Reserve: | | | | |
| As per last Account | 454,723,421 | | - | |
| Addition during the year | - | | 454,723,421 | |
| Less: Utilization during the year | 95,875,640 | 358,847,781 | - | 454,723,421 |
| 4. General Reserve: | | | | |
| As per last Account | - | - | - | - |
| Addition during the year | - | - | - | - |
| Less: Deductions during the year | - | - | - | - |
| BALANCE AS AT THE YEAR - END | | 358,847,781 | | 454,723,421 |

Date: 25.06.2014 (Sukh Varsha) Place: New Delhi S.O. Accounts A.D. Accounts Deputy Director Additional Director

(S.C. Bhutani)

(B.N. Khatri)

(Dr. Anurag Agarwal)

(Dr. Bipin Batra) **Executive Director**





FUNDS

a) Opening balance of the funds

(Amount in `) FUND-WISE BREAK UP TOTALS Fund WW Fund XX Fund YY Fund ZZ Current Year Previous Year **SCHEDULE 3 - EARMARKED/ ENDOWMENT** 1,625,081 1,421,859

| b) Additions to the Funds: | | | - | - |
|---|----------------|--------------------|-----------|--------------|
| I) Donations/ grants | | | - | - |
| ii) Income from investments made on account of | | | | |
| funds (Intt.) | | | 146,720 | 203,222 |
| iii) Other additions (GIS & Grant in aid) | | | - | - |
| TOTAL (a+b) | | | 1,771,801 | 1,625,081 |
| c) Utilisation/ Expenditure towards objectives | | | | |
| of funds: | | | | |
| i) Capital Expenditure | | | - | - |
| - Fixed Assets | | | - | - |
| - Others | | | - | - |
| Total | | | - | - |
| ii) Revenue Expenditure | | | - | - |
| - Salaries, Wages and allowances etc. | | | - | - |
| - Rent | | | - | - |
| - Other Administrative expenses | | | - | - |
| P. Prize Fund 7576 | | | - | - |
| Total (c) | | | - | - |
| NET BALANCE AS AT THE YEAR-END (a+b+c) | | | 1,771,801 | 1,625,081 |
| Notes: | | I | | |
| 1) Disclosures shall be made under relevant | | | | |
| heads based on conditions attaching to the | | | | |
| grants. | | | | |
| 2) Plan Funds received from the Central/State | | | | |
| Governments are to be shown as separate | | | | |
| Funds and not to be mixed up with any | | | | |
| other funds. | | | | |
| | (B.N. Khatri) | (Dr. Anurag Agarwa | | pin Batra) |
| Place: New Delhi S.O. Accounts A.D. Accounts De | eputy Director | Additional Directo | r Execut | ive Director |





(Amount in `)

| | | Current Year | Previous Year |
|----|--|--------------|---------------|
| SC | HEDULE 4 - SECURED LOANS AND BORROWINGS: | | |
| 1. | Central Government | - | _ |
| 2. | State Government | - | - |
| 3. | Financial Institutions | - | _ |
| | a) Term Loans | _ | _ |
| | b) Interest accrued and due | - | _ |
| 4. | Banks: | _ | _ |
| | a) Term Loans | - | _ |
| | - Interest accrued and due | - | _ |
| | b) Other Loans | - | _ |
| | - Interest accrued and due | - | _ |
| 5. | Other Institutions and Agencies | - | _ |
| 6. | Debentures and Bonds | _ | _ |
| 7. | Others | - | _ |
| | TOTAL | - | _ |

Note: Amounts due within one year

| Date: 25.06.2014 | (Sukh Varsha) | (S.C. Bhutani) | (B.N. Khatri) | (Dr. Anurag Agarwal) | (Dr. Bipin Batra) |
|------------------|---------------|----------------|-----------------|----------------------|---------------------------|
| Place: New Delhi | S.O. Accounts | A.D. Accounts | Deputy Director | Additional Director | Executive Director |





(Amount in `)

| SC | HEDULE 5 - UNSECURED LOANS AND BORROWINGS: | Current Year | Previous Year |
|----|--|--------------|---------------|
| 1. | Central Government | - | - |
| 2. | State Government | - | - |
| 3. | Financial Institutions | - | - |
| 4. | Banks: | - | - |
| | a) Term Loans | - | - |
| | b) Other Loans | - | - |
| 5. | Other Institutions and Agencies | - | - |
| 6. | Debentures and Bonds | - | - |
| 7. | Fixed Deposits | - | - |
| 8. | Other (Building Fund Investment) | - | - |
| | TOTAL | - | - |

Note: Amounts due within one year

(Amount in `)

| SC | CHEDULE 6 - DEFERRED CREDIT LIABILITIES : | Current Year | Previous Year |
|----|--|--------------|---------------|
| a) | Acceptances secured by hypothecation of capital equipment and other assets | - | - |
| b) | Others | - | - |
| | TOTAL | - | - |

Note: Amounts due within one year

| Date: 25.06.2014 | (Sukh Varsha) | (S.C. Bhutani) | (B.N. Khatri) | (Dr. Anurag Agarwal) | (Dr. Bipin Batra) |
|------------------|---------------|----------------|-----------------|----------------------|---------------------------|
| Place: New Delhi | S.O. Accounts | A.D. Accounts | Deputy Director | Additional Director | Executive Director |





| SCHEDULE 7 - CURRENT LIABI | ITIES AND | PROVISION | IS (| Amount in `) |
|---|-------------|-------------|-------------|--------------|
| | Curre | ent Year | Previou | s Year |
| A. CURRENT LIABILITIES | | | | |
| 1. Acceptances | - | - | - | - |
| 2. Sundry Creditors | - | - | - | - |
| a) For Goods | - | - | - | - |
| b) Others (indian bank- cheques issued but not presented) | 259,747,583 | 259,747,583 | - | - |
| 3. Advances Received: | - | - | - | - |
| 4. Interest accrued but not due on: | - | - | - | - |
| a) Secured Loans/ borrowings | - | - | - | - |
| b) Unsecured Loans/ borrowings | - | - | - | - |
| 5. Statutory Liabilities | - | - | - | - |
| a) Overdue | - | - | - | - |
| b) Others | - | - | - | - |
| 6. Other current liabilities | 191,729,461 | 191,729,461 | 154,520,076 | 154,520,076 |
| TOTAL (A) | | 451,477,044 | | 154,520,076 |
| B. PROVISIONS | - | - | - | - |
| 1. For Taxation | - | - | - | - |
| 2. Gratuity | - | - | - | - |
| 3. Superannuation/ Pension | - | - | - | - |
| 4. Accumulated Leave Encashment | - | - | - | - |
| 5. Trade Warranties/ Claims | - | - | - | - |
| 6. Others | - | - | - | - |
| TOTAL (B) | - | - | - | - |
| TOTAL (A+B) | | 451,477,044 | | 154,520,076 |

Date: 25.06.2014 (Sukh Varsha) Place: New Delhi S.O. Accounts A.D. Accounts Deputy Director Additional Director

(S.C. Bhutani)

(B.N. Khatri)

(Dr. Anurag Agarwal)

(Dr. Bipin Batra) **Executive Director** FORM OF FINANCIAL STATEMENTS (NON-PROFIT ORGANISATIONS) Autonomous Body of Ministry of Health & Family Welfare, Govt. of India SCHEDULES FORMING PART OF BALANCE SHEET AS ON 31ST MARCH, 2014 Name of Entity : National Board of Examinations, Ansari Nagar, New Delhi-29 SCHEDULE 8 - FIXED ASSETS

(Amount in `)

| DESCRIPTION | R | | | GROSS BLOCK | X | | | Depreciation | Nat | Nat |
|-----------------------------|----------|---|----------------------|---------------------------|--------------------|------------------------------|-----------------------------------|--------------------------|------------------------|---------------------|
| | ate c | WDV/ | Additions d | Additions during the year | Deductions | WDV/ | As at the | On | Total | Block |
| | of Depre | Valuation As at | Addition held for | Addition held for | during the year | Valuation at the | beginning of the year | Assets held for | Depreciation during | as on 31.03.2014 |
| | eciation | beginning of the year (As on 01.04.2013) | 180 days or more | less than 180 days | | year-end on 31.03.2014 | & held for 180 days or more | less than 180 days | the year | |
| A. FIXED ASSETS: | | | | | | | | | | |
| 1. LAND: | | | | | | | | | | |
| a) Freehold | %0 | 107,107,125 | | | | 107,107,125 | | | | 107,107,125 |
| b) Leasehold | %0 | 12,402,500 | | | | 12,402,500 | | | | 12,402,500 |
| 2. BUILDINGS: | | | | | | | | | | |
| a) On Freehold Land | 10% | 81,390 | | | | 81,390 | 8,139 | | 8,139 | 73,251 |
| b) On Leasehold Land | 10% | 71,288,969 | | | | 71,288,969 | 7,128,897 | | 7,128,897 | 64,160,072 |
| c) Ownership Flats/Premises | | | | | • | • | • | | • | |
| d) Superstructures on Land | | | | | | • | • | | | • |
| not belonging to the entity | | | | | | | | | | |
| 3. VEHICLES | 15% | 2,254,485 | 3,379 | 548,873 | | 2,806,737 | 338,680 | 41,165 | 379,845 | 2,426,892 |
| 4. FURNITURE, FIXTURES | 10% | 1,422,316 | 310,971 | 214,184 | | 1,947,471 | 173,329 | 10,709 | 184,038 | 1,763,433 |
| 5. OFFICE EQUIPMENT | 15% | 1,776,704 | 1,036,972 | 426,848 | | 3,240,524 | 422,051 | 32,014 | 454,065 | 2,786,459 |
| 6. COMPUTER PERIPHERALS | %09 | 2,613,330 | 231,073 | 108,020 | | 2,952,423 | 1,706,642 | 32,406 | 1,739,048 | 1,213,375 |
| 7. LIBRARY BOOKS | 100% | 25,244 | 15,531 | 2,630 | | 43,405 | 40,775 | 1,315 | 42,090 | 1,315 |
| TOTAL | | 198,972,063 | 1,597,926 | 1,300,555 | • | 201,870,544 | 9,818,513 | 117,609 | 9,936,122 | 191,934,422 |
| B. CAPITAL WORK-IN-PROGRESS | S | • | 166,619,740 | 430,580,722 | • | 597,200,462 | • | • | • | 597,200,462 |
| TOTAL | | 198,972,063 | 168,217,666 | 431,881,277 | | 799,071,006 | 9,818,513 | 117,609 | 9,936,122 | 789,134,884 |

Executive Director (Dr. Bipin Batra)

(Dr. Anurag Agarwal) Additional Director

(B.N. Khatri) Deputy Director

(S.C. Bhutani) A.D. Accounts

(Sukh Varsha) S.O. Accounts

Date: 25.06.2014 Place: New Delhi







SCHEDULE 9 INVESTMENTS FROM EARMARKED/ENDOWMENT FUNDS

| (Amount ir | | | |
|--|--------------|---------------|--|
| | Current Year | Previous Year | |
| 1. In Government Securities | - | - | |
| 2. Other approved Securities | - | - | |
| 3. Shares | - | - | |
| 4. Debentures and Bonds | - | - | |
| 5. Subsidiaries and Joint Ventures | - | - | |
| 6. Others (to be specified)- Annual Prize Fund | 1,764,880 | 1,620,000 | |
| TOTAL | 1,764,880 | 1,620,000 | |

SCHEDULE 10 - INVESTMENTS - OTHERS

(Amount in `)

| | | (/ |
|------------------------------------|---------------|----------------------|
| | Current Year | Previous Year |
| 1. In Government Securities | 1,394,819,423 | 1,273,449,430 |
| 2. Other approved Securities | - | - |
| 3. Shares | - | - |
| 4. Debentures and Bonds | - | - |
| 5. Subsidiaries and Joint Ventures | - | - |
| 6. Others - GPF/CPF Investment | 25,536,955 | 25,617,009 |
| TOTAL | 1,420,356,378 | 1,299,066,439 |

| Date: 25.06.2014 | (Sukh Varsha) | (S.C. Bhutani) | (B.N. Khatri) | (Dr. Anurag Agarwal) | (Dr. Bipin Batra) |
|------------------|---------------|----------------|-----------------|----------------------|---------------------------|
| Place: New Delhi | S.O. Accounts | A.D. Accounts | Deputy Director | Additional Director | Executive Director |





 $(\Delta mount in)$

FORM OF FINANCIAL STATEMENTS (NON-PROFIT ORGANISATIONS) Name of Entity : National Board of Examinations, Ansari Nagar, New Delhi-29 Autonomous Body of Ministry of Health & Family Welfare, Govt. of India SCHEDULES FORMING PART OF BALANCE SHEET AS ON 31ST MARCH, 2014

SCHEDULE 11 CURRENT ASSETS, LOANS, ADVANCES, ETC

| | (Amount | | | |
|--|---------------------|------------|------------|-----------|
| | Current Year Previo | | ous Year | |
| A. CURRENT ASSETS | | | | |
| 1. Inventories: | | | | |
| a) Stores and Spares | - | - | - | |
| b) Loose Tools | - | - | - | |
| c) Stock-in-Trade | - | - | - | |
| Finished Goods | - | - | - | |
| Work-in-Progress | - | - | - | |
| Raw materials | - | - | - | |
| 2. Sundry Debtors: | | | | |
| a) Debts Outstanding for a period exceeding six months | - | - | - | |
| b) Others (Security Deposits) | - | - | - | |
| 3. Cash balances in hand (including cheques/drafts and imprest) | 747,148 | 747,148 | 167,307 | 167,30 |
| 4. Bank Balances: | | | | |
| a) With Scheduled Banks: | - | - | - | |
| - On Current Accounts S/A | 53,393,972 | 53,393,972 | 17,898,533 | 17,898,53 |
| On Deposit Accounts (includes margin money) | - | - | - | |
| On Savings Accounts (GPF/NPF Subscription) | 417,141 | 417,141 | 3,091,940 | 3,091,94 |
| b) With non-Scheduled Banks: | - | - | - | |
| - On Current Accounts | - | - | - | |
| On Deposit Accounts (includes margin money) | - | - | - | |
| - On Savings Accounts | - | - | - | |
| 5. Post Office-Savings Accounts | | | | |
| TOTAL (A) | 54,558,261 | 54,558,261 | 21,157,780 | 21,157,78 |

Date: 25.06.2014 (Sukh Varsha) Place: New Delhi S.O. Accounts A.D. Accounts Deputy Director Additional Director

(S.C. Bhutani)

(B.N. Khatri)

(Dr. Anurag Agarwal)

(Dr. Bipin Batra) **Executive Director**





SCHEDULE 11 CURRENT ASSETS, LOANS, ADVANCES, ETC

(Amount in `)

| | Current Year | | Previous Year | |
|---|--------------|------------|---------------|------------|
| B. LOANS, ADVANCES AND OTHER ASSETS | | | | |
| 1. Loans: | | | | |
| a) Staff | 3,230,543 | 3,230,543 | 3,637,661 | 3,637,661 |
| b) Other Entities engaged in activities/ objectives similar to that of the Entity | - | - | - | - |
| c) Other (Security Deposits) | 3,471,223 | 3,471,223 | 3,070,223 | 3,070,223 |
| 2. Advances and other amounts recoverable in cash or in kind or for value to be received. | | | | |
| a) On Capital Account | - | - | 17,131,500 | 17,131,500 |
| b) Prepayments | - | - | - | - |
| c) Others (Advances To Examiners & Vendors) | 2,743,950 | 2,743,950 | 1,705,159 | 1,705,159 |
| 3. Income Accrued: | | | | |
| a) On Investments from Earmarked/ Endowment Funds | - | - | - | - |
| b) On Investments - Others | - | - | - | - |
| c) On Loans and Advances | - | - | - | - |
| d) Others | - | - | - | - |
| 4. Claims Receivable | - | - | - | - |
| Total (B) | | 9,445,716 | | 25,544,543 |
| Total (A + B) | | 64,003,977 | | 46,702,323 |

Date: 26.09.2013 Place: New Delhi (Sukh Varsha) S.O. Accounts Deputy Director/DDO

(B.N. Khatri)

(Dr. Anurag Agarwal) Addl. Director

(Dr. Bipin Batra) **Executive Director**





SCHEDULE 12 INCOME FROM SALES/SERVICES:

(Amount in `)

| | | Current Year | Previous Year |
|------------|--|--------------|---------------|
| 1. | Income from Sales | | |
| | a) Sale of Finished Goods | - | - |
| | b) Sale of Raw Materials | - | - |
| | c) Sale of Scraps | - | - |
| <u>2</u> . | Income from Services | | |
| | a) Labour and Processing Charges | - | - |
| | b) Professional/Consultancy Services | - | - |
| | c) Agency Commission and Brokerage | - | - |
| | d) Maintenance Services (Equipment/Property) | - | - |
| | e) Others | - | - |
| | TOTAL | - | - |

SCHEDULE 13 GRANTS/SUBSIDIES

(Amount in `) **Current Year Previous Year** 1. Central Government _ Grant _ Capitalize 4,025,000 --2. State Government -_ 3. Government Agencies --4. Institutions/Welfare Bodies --5. International Organisations -_ 6. Others _ _ TOTAL -4,025,000

Date: 25.06.2014(Sukh Varsha)(S.C.Bhutani)(B.N. Khatri)(Dr. Anurag Agarwal)(Dr. Bipin Batra)Place: New DelhiS.O. AccountsA.D AccountsDeputy DirectorAdditional DirectorExecutive Director





SCHEDULE 14 FEES/SUBSCRIPTIONS

(Amount in `)

| | | (| |
|---|--------------|---------------|--|
| | Current Year | Previous Year | |
| 1. Entrance Fees | - | - | |
| 2. Annual Fees/Subscription | - | - | |
| 3. Seminar/Program Fees | - | - | |
| 4. Consultancy Fees | - | - | |
| 5. Others - Registration Fees, Enrollment Fees, etc. | 841,755,231 | 898,451,857 | |
| TOTAL | 841,755,231 | 898,451,857 | |
| Note: Accounting Policies towards each item are to be disclosed | | | |

SCHEDULE 15 INCOME FROM INVESTMENTS

| | | | (An | nount in `) |
|--|-----------------------------------|---------|-----------------------------------|-------------|
| | Investment from Earmarked Fund | | Investment from Earmarked Fund | |
| | Curren | t year | Previou | is rear |
| (Income on Invest. from Earmarked/Endowment Funds transferred to Funds) | | | | |
| 1. Interest | | | | |
| a) On Govt. Securities / Matching Contributions | 146,720 | 146,720 | 203,222 | 203,222 |
| b) Other Bonds/Debentures | - | - | - | - |
| 2. Dividends: | | | | |
| a) On Shares | - | - | - | - |
| b) On Mutual Fund Securities | - | - | - | - |
| c) Rents | - | - | - | - |
| d) Others | - | - | - | - |
| TOTAL | 146,720 | | 203,222 | |
| TRANSFERRED TO EARMARKED/ ENDOWMENT FUNDS | 146,720 | | 203,222 | |

Date: 25.06.2014(Sukh Varsha)(S.C.Bhutani)(B.N. Khatri)(Dr. Anurag Agarwal)(Dr. Bipin Batra)Place: New DelhiS.O. AccountsA.D AccountsDeputy DirectorAdditional DirectorExecutive Director





FORM OF FINANCIAL STATEMENTS (NON-PROFIT ORGANISATIONS)

Name of Entity : National Board of Examinations, Ansari Nagar, New Delhi-29 Autonomous Body of Ministry of Health & Family Welfare, Govt. of India SCHEDULES FORMING PART OF INCOME & EXPENDITURE FOR THE YEAR ENDED 31ST MARCH, 2014

SCHEDULE 16 INCOME FROM ROYALTY, PUBLICATION, ETC: $(\Delta mount in)$

| | | (/ (110011111) |
|---|--------------|-----------------|
| | Current Year | Previous Year |
| 1. Income from Royalty | - | - |
| 2. Income from Publications/ Teleconferencing & DVD | 338,707 | 2,894,500 |
| 3. Others | 1,500 | 12,900 |
| TOTAL | 340,207 | 2,907,400 |

SCHEDULE 17 INTEREST EARNED:

| SCHEDULE 17 INTEREST EARNED: | | (Amount in `) |
|--|--------------|---------------|
| | Current Year | Previous Year |
| 1. On Term Deposits: | - | - |
| a) With Scheduled Banks | 114,040,344 | 95,955,160 |
| b) With Institutions | - | - |
| c) Others | - | - |
| 2. On Savings Accounts: | - | - |
| a) With Scheduled Banks | 2,977,627 | 6,601,153 |
| b) With non-Scheduled Banks | - | - |
| c) Post Office Savings Accounts | - | - |
| d) Others | - | - |
| 3. On Loans: | - | - |
| a) Employees/ Staff | - | 83,752 |
| b) Others | - | - |
| TOTAL | 117,017,971 | 102,640,065 |
| Note: Tax deducted at source to be indicated | | |

Date: 25.06.2014 (Sukh Varsha) (S.C.Bhutani) (B.N. Khatri) (Dr. Anurag Agarwal) (Dr. Bipin Batra) Place: New Delhi S.O. Accounts A.D Accounts Deputy Director Additional Director **Executive Director**





FORM OF FINANCIAL STATEMENTS (NON-PROFIT ORGANISATIONS)

Name of Entity : National Board of Examinations, Ansari Nagar, New Delhi-29 Autonomous Body of Ministry of Health & Family Welfare, Govt. of India SCHEDULES FORMING PART OF INCOME & EXPENDITURE FOR THE YEAR ENDED 31ST MARCH, 2014

SCHEDULE 18 - OTHER INCOME

| SCHEDULE 18 - OTHER INCOME | | (Amount in `) |
|--|--------------|---------------|
| | Current Year | Previous Year |
| 1. Profit on Sale/ disposal of Assets | - | - |
| a) Owned Assets | - | - |
| b) Assets acquired out of grants, or received free of cost | - | - |
| 2. Export Incentives realized | - | - |
| 3. Fees for Miscellaneous Services | - | - |
| 4. Miscellaneous Income | 386,000 | - |
| TOTAL | 386,000 | - |

SCHEDULE 19 - INCREASE/(DECREASE) IN STOCK OF FINISHED GOODS & WORKS IN PROGRESS (Amount in `)

| | (Amount in) |
|--------------|---|
| Current Year | Previous Year |
| - | - |
| - | - |
| - | - |
| - | - |
| - | - |
| - | - |
| - | - |
| | Current Year - - - - - - - - - |

| Date: 25.06.2014 | (Sukh Varsha) | (S.C.Bhutani) | (B.N. Khatri) | (Dr. Anurag Agarwal) | (Dr. Bipin Batra) |
|------------------|---------------|---------------|-----------------|----------------------|---------------------------|
| Place: New Delhi | S.O. Accounts | A.D Accounts | Deputy Director | Additional Director | Executive Director |





FORM OF FINANCIAL STATEMENTS (NON-PROFIT ORGANISATIONS)

Name of Entity : National Board of Examinations, Ansari Nagar, New Delhi-29 Autonomous Body of Ministry of Health & Family Welfare, Govt. of India SCHEDULES FORMING PART OF INCOME & EXPENDITURE FOR THE YEAR ENDED 31ST MARCH, 2014

SCHEDULE 20 - ESTABLISHMENT EXPENSES

| SCHEDULE 20 - ESTABLISHMENT EXPENSES | | (Amount in `) |
|---|---------------------|---------------|
| | Current Year | Previous Year |
| Salaries and Wages | 53,482,947 | 45,285,064 |
| Allowances and Bonus | 776,747 | 662,881 |
| Contribution to Provident Fund (Interest on GPF) | 2,135,990 | 2,073,577 |
| Contribution to Other Fund | 925,900 | 767,208 |
| Staff Welfare Expenses | 4,544,288 | 3,269,427 |
| Expenses on Employees Retirement and Terminal Benefits | 1,374,734 | 1,227,686 |
| Others | 290,820 | 196,062 |
| Contribution to LIC for Pension / Gratuity/ Leave Encashmer | nt 63,195,806 | 1,821,065 |
| TOTAL | 126,727,232 | 55,302,970 |

| Date: 25.06.2014 | (Sukh Varsha) | (S.C.Bhutani) | (B.N. Khatri) | (Dr. Anurag Agarwal) | (Dr. Bipin Batra) |
|------------------|---------------|---------------|-----------------|----------------------|---------------------------|
| Place: New Delhi | S.O. Accounts | A.D Accounts | Deputy Director | Additional Director | Executive Director |





FORM OF FINANCIAL STATEMENTS (NON-PROFIT ORGANISATIONS) Name of Entity : National Board of Examinations, Ansari Nagar, New Delhi-29 Autonomous Body of Ministry of Health & Family Welfare, Govt. of India SCHEDULES FORMING PART OF INCOME & EXPENDITURE FOR THE PERIOD/YEAR ENDED 31ST MARCH, 2014

SCHEDULE 21 - OTHER ADMINISTRATIVE EXPENSES ETC. (Amount in `) **Previous Year Current Year** Publicity, Media and printing 26,451,009 17,261,180 Power, water, taxes and building maintenance 15,700,053 15,583,317 Rent 11,940,084 7,681,164 Professional services 53,173,068 42,598,080 Audit Fee 93,540 26,970 Vehicle running & maintenance 732,028 980,857 Postage, telephone and communication 8,373,444 8,934,653 Seminar, events and workshop 2,833,521 3,934,443 Examination expenses 259,008,135 229,379,043 Travelling & conveyance 716,927 1,884,028 Stationary and consumables 3,917,959 5,370,199 Banking expenses 5,481,340 6,906,197 TOTAL 391,040,449 337,920,790

| Date: 25.06.2014 | (Sukh Varsha) | (S.C.Bhutani) | (B.N. Khatri) | (Dr. Anurag Agarwal) | (Dr. Bipin Batra) |
|------------------|---------------|---------------|-----------------|----------------------|--------------------|
| Place: New Delhi | S.O. Accounts | A.D.Accounts | Deputy Director | Additional Director | Executive Director |







FORM OF FINANCIAL STATEMENTS (NON-PROFIT ORGANISATIONS)

Name of Entity : National Board of Examinations, Ansari Nagar, New Delhi-29 Autonomous Body of Ministry of Health & Family Welfare, Govt. of India SCHEDULES FORMING PART OF INCOME & EXPENDITURE FOR THE YEAR ENDED 31ST MARCH, 2014

SCHEDULE 22 - EXPENDITURE ON GRANTS, SUBSIDIES, ETC. (Amount in `)

| | | (************************************** |
|---|----------------------|---|
| | Current Year | Previous Year |
| a) Grants given to Institutions/Organisations | - | - |
| b) Subsidies given to Institutions/Organisations | - | - |
| TOTAL | - | - |
| Note: Name of the Entities, their Activities with the amoun | t of Grants/Subsidie | esare to be disclosed |

SCHEDULE 23 -INTEREST

| SCHEDULE 23 -INTEREST | | (Amount in `) |
|--|--------------|---------------|
| | Current Year | Previous Year |
| a) On Fixed Loans | - | - |
| b) On Other Loans (including Bank Charges) | - | - |
| c) Others (on GPF Subscription) | - | - |
| TOTAL | - | - |

| Date: 25.06.2014 | (Sukh Varsha) | (S.C.Bhutani) | (B.N. Khatri) | (Dr. Anurag Agarwal) | (Dr. Bipin Batra) |
|------------------|---------------|---------------|-----------------|----------------------|---------------------------|
| Place: New Delhi | S.O. Accounts | A.D Accounts | Deputy Director | Additional Director | Executive Director |





NATIONAL BOARD OF EXAMINATIONS Autonomous Body of Ministry of Health & Family Welfare, Govt. of India SCHEDULE FORMING PART OF THE ACCOUNTS FOR THE YEAR ENDED 31st MARCH, 2014

SSCHEDULE; 24 & 25

A. SIGNIFICANT ACCOUNTING POLICIES (ILLUSTRATIVE)

The National Board of Examination is established by the Govt. of India in the Ministry of Health and Family Welfare in the year 1975 and it became an independent autonomous body with effect from March, 1982. The Rules and Regulations of the Board have been framed by the central Govt. The Board at present conducts postgraduate and postdoctoral examinations all over the country. It awards its own degree known as Diplomat of National Board which are equivalent to MD/MS/DM/Mch of other Indian Universities as recognized by the Govt. of India and are included in the First Schedule of the Indian Medical Council Act 1956. The Board since its inception follows by and large the financial policies as laid down by the Central Govt. Almost all the revenue and capital expenditure is being met out from its own generated fund. This is non-profit making organization. The Accounts of the Board are audited by the Comptroller and Auditor General of India.

- 1. The financial statements are prepared on cash basis including interest of FDRs accounted for when it's matured or renewed.
- 2. The Board is an autonomous body and has been created by the Govt. of India. All the receipts and payments are accounted for in government pattern and as such Income Tax is not payable on the savings.
- 3. Revenue from students as examination fee, enrollment fee, FMGE, sale of application form etc. is recognized when received.
- 4. Fixed assets are stated at cost of acquisition inclusive of inward freight, duties and taxes related to acquisition less depreciation thereon.
- 5. Annual Prize Fund has been created by donations received from various High Dignitaries for award of Gold Medals in various specialties. The income on account of interest is added to fund and expenditure made is reduced from the fund itself. It is liability on the Board.
- 6. Liability towards pension and gratuity payable on death/retirement of employees is accrued based on actuarial valuation.
- 7. All deposits are made in the Nationalized Banks.
- 8. Previous year's figures are regrouped, rearranged wherever necessary.





- 9. Depreciation is charged on fixed assets at the rates prescribed under the Income tax act, 1961 on written down value, except land including leasehold land on which no depreciation is to be provided.
- 10. The amount given by the various hospitals/ medical colleges for their accreditation is booked as advance until the accreditation is approved. After the approval, the same is booked as income of the Board.

B. NOTES TO ACCOUNTS

1. An Amount of Rs 16, 51, 25,000/- received from various Hospital/Medical colleges during the year 2013-14 for granting their accreditation has been booked under "other current Liabilities". The amount will be adjusted in the next financial year after the decision of the approval of their accreditation is finalized.





VIII. AUDIT REPORT





कार्यालय महानिदेशक लेखा परीक्षा (केन्द्रीय व्यय) Office of the Director General of Audit (Central Expenditure) इन्द्रप्रस्थ एस्टेट, नई दिल्ली-110 002 Indraprastha Estate, New Delhi - 110 002

पन्न संख्याः ए.एम.जी.- ॥/एस.ए.आर./एन.वी.ई. /7-36/2014-15/833 दिनांक

सेवा में,

सचिव, भारत सरकार, स्वास्थ्य एवं परिवार कल्याण मंत्रालय, एम. ई. अनुभाग, दूसरा तल, निर्माण भवन, नई दिल्ली-110011.

विषय : वर्ष 2013-14 के लिए राष्ट्रीय परीक्षा बोर्ड, नई दिल्ली के लेखाओं पर पृथक लेखापरीक्षा प्रतिवेदन।

भहोदय,

मैं, राष्ट्रीय परीक्षा बोर्ड, नई दिल्ली के वर्ष 2013-14 के प्रमाणित वार्षिक लेखे की प्रति उसके पृथक लेखापरीक्षा प्रतिवेदन तथा लेखापरीक्षा प्रमाणपत्र सहित की प्रति संसद के पटल पर रखने के लिए संलग्न करती हूँ ।

संसद को प्रस्तुत कर दरतावेज की दो प्रतियों उस तिथि को दर्शाते हुए, जब वे संसद को प्रस्तुत किए गए थे, इस कार्यालय को तथा भारत के नियंत्रक एवं महालेखापरीक्षक का कार्यालय, 9 दीनदयाल उपाध्याय मार्ग, नई दिल्ली-110002. को भेजी जाएं।

कृपया यह सुनिश्चित किया जाए कि पृथक लेखापरीक्षा प्रतिवेदन को संसद के दोनो सदनों के समक्ष प्रस्तुत करने से पहले वार्षिक लेखाओं को शासी निकाय (Governing body) द्वारा अनुमोदित अवश्य करा लिया जाए तथा यह भी सुनिश्चित करें कि वर्ष 2013-14 के लेखापरीक्षा प्रतिवेदन एवं लेखापरीक्षा प्रमाण पत्र को संसद के पटल पर रखने से पहले सभी पूर्व वर्षों के लेखापरीक्षा प्रतिवेदन एवं लेखापरीक्षा प्रमाणपत्र संसद के पटल पर प्रस्तुत किये जा चुके हों।

लेखापरीक्षा प्रतिवेदन का हिन्दी अनुवाद एवं इससे जारी करने से सम्बन्धित सभी कार्यों को आपके निकाय द्वारा किया जाना ही अपेक्षित है । पृथक लेखापरीक्षा प्रतिवेदन का हिन्दी अनुवाद जारी करते समय निम्नलिखित अस्वीकरण (disclaimer) अंकित करें ।

"प्रस्तुत प्रतिवेदन मूल रूप से अग्रेंजी में लिखित पृथक लेखापरीक्षा प्रतिवेदन का हिन्दी अनुवाद है। यदि इसमें कोई विसंगति परिलक्षित होती है तो अंग्रेजी में लिखित प्रतिवेदन मान्य होगा।"

भवदीया,

_____ >d____ उप-निदेशक (ए.एम.जी.- II)

अनुलग्नकः यथोपरि

A.G.C.R. Building, I.P. Estate, New Delhi-110002 e-mail : dgacr@cag.gov.in

Ph. : 91-11-23454100 Fax : 91-11-23702271



पत्र संख्याः ए.एम.जी.- 11/एस.ए.आर./एन.वी.ई./7-36/2014-15/ दिनांक

पृथक लेखापरीक्षा प्रतिवेदन तथा लेखापरीक्षा प्रमाणपत्र की प्रति डा.विपन बत्रा, कार्यकारी निदेशक, राष्ट्रीय परीक्षा बोर्ड, पी.एस.पी. एरिया, सेक्टर.९ द्वारका, नई दिल्ली-110029 को आवश्यक कार्यवाही हेतु अग्रेषित की जाती है।

संसद को प्रस्तुत दस्तावेंजो की दो प्रतियाँ उस तिथि को दर्शाते हुए जब वे संसद को प्रस्तुत किए गए थे, इस कार्यालय को तथा भारत के नियंत्रक एवं महालेखापरीक्षक का कार्यालय, नई दिल्ली-110124 को भेजी जाएं।

अनुलग्नकः यथोपरि

उप-निदेशक (ए.एम.जी.- II)

पत्र संख्याः ए.एम.जी.- II/एस.ए.आर./एन.वी.ई. /7-36/2014-15/835 दिनांक

प्रति प्रमाणित वार्षिक लेखे की प्रति, उसके पृथक लेखापरीक्षा प्रतिवेदन तथा लेखापरीक्षा प्रमाणपत्र सहित श्री अनिरुद्ध मेहता, प्रशासनिक अधिकारी (रिपोर्ट-ए.बी.), भारत के नियंत्रक एवं महालेखापरीक्षक का कार्यालय, 9 दीनदयाल उपाध्याय मार्ग, नई दिल्ली-110002. को अग्रेषित की जाती है।

यह महानिदेशक लेखापरीक्षा केन्द्रीय व्यय के अनुमोदन से जारी किया जा रहा है । अनुलग्नकः यथोपरि

उप-निदेशक (ए.एम.जी.-II





Separate Audit Report of the Comptroller & Auditor General of India on the Accounts of National Board of Examinations for the year ended 31 March 2014

We have audited the attached Balance Sheet of National Board of Examinations as at 31 March 2014, the Income & Expenditure Account and Receipts & Payments Account for the year ended on that date under Section 20(1) of the Comptroller and Auditor General's (Duties, Powers & Conditions of Service) Act, 1971. The audit has been entrusted for the period up to 2017-18. These financial statements are the responsibility of the Board's management. Our responsibility is to express an opinion on these financial statements based on our audit.

2. This Separate Audit Report contains the comments of the Comptroller and Auditor General of India (CAG) on the accounting treatment only with regard to classification, conformity with the best accounting practices, accounting standards and disclosure norms, etc. Audit observations on financial transactions with regard to compliance with the Law, Rules & Regulations (Propriety and Regularity) and efficiency-cum-performance aspects, etc., if any, are reported through Inspection Reports/CAG's Audit Reports separately.

3. We have conducted our audit in accordance with auditing standards generally accepted in India. These standards require that we plan and perform the audit to obtain reasonable assurance about whether the financial statements are free from material misstatements. An audit includes examining, on a test basis, evidences supporting the amounts and disclosure in the financial statements. An audit also includes assessing the accounting principles used and significant estimates made by management, as well as evaluating the overall presentation of financial statements. We believe that our audit provides a reasonable basis for our opinion.

4. Based on our audit, we report that:

i We have obtained all the information and explanations, which to the best of our knowledge and belief were necessary for the purpose of our audit.

ii The Balance Sheet, Income & Expenditure Account and Receipts & Payments Account dealt with by this report have been drawn up in the format prescribed by the Ministry of Finance.

iii In our opinion, proper books of accounts and other relevant records have been maintained by the National Board of Examinations in so far as it appears from our examination of such books.



iv We further report that:

A Balance Sheet

A.1. Liability

A.1.1 Provisions: ₹ 45.14 Crore

Provision for gratuity and leave encashment as required in the common format of accounts for the central autonomous bodies was not made on actuarial basis.

A.2 Assets

A.2.1 Fixed Assets: ₹ 78.91 Crore

Leasehold land of \gtrless 1.24 crore was not amortized over the period of lease resulting in understatement of expenditure and overstatement of fixed assets. The period of lease was not intimated to audit as a result the amount of amortization could not be worked out.

B. Grants-in-aid

The Ministry of Health and Family Welfare sanctioned Nil grant during 2013-14. The Board had its own receipt of \gtrless 95.95 crore out of which \gtrless 86.81 crore was utilized leaving a balance of \gtrless 9.14 crore as on 31st March 2014.

v. Subject to our observations in the preceding paragraphs, we report that the Balance Sheet, Income and Expenditure Account and Receipts and Payments Account dealt with by this report are in agreement with the books of accounts.

vi. In our opinion and to the best of our information and according to the explanations given to us, the said financial statements read together with the Accounting Policies and Notes on Accounts, and subject to other significant matters stated above and other matters mentioned in Annexure to this Audit Report give a true and fair view in conformity with accounting principles generally accepted in India:

a.

In so far as it relates to the Balance Sheet, of the state of affairs of the Natioanl Board of Examination as at 31 March 2014; and





 In so far as it relates to Income and Expenditure Account of the surplus for the year ended on that date.

For and on behalf of the C&AG of India

N

Director General of Audit Central Expenditure

Place:New Delhi Date: $24 \propto 14$



Annexure to Audit Report

1. Adequacy of Internal Audit System

The internal audit of the Board was conducted up to 2007-11 by the PAO, Ministry of Health and Family Welfare.

2. Adequacy of Internal Control System - Monitoring

30 paragraphs for the period from 2004-05 to 2008-09 were outstanding as on 31 March 2014.

3. System of Physical verification of fixed assets

The physical verification of fixed assets was conducted by the Board up to 31 March 2014.

4. System of physical verification of inventory

The physical verification of books and publications, consumables and stationary had been conducted up to 31 March 2014.

5. Regularity in payment of statutory dues

As per accounts no payment over six months in respect of statutory dues was outstanding as on 31 March 2014.





Proforma on progress of audit to be sent to the Office of the Comptroller and Auditor General of India alongwith the audited accounts and Audit Reports

Name of the Autonomous Body:- National Board of Examination (2013-14)

| Ι. | Date of submission of the accounts to the Audit by the Autonomous Body. | 30/07//2014 | | | |
|-----|---|-------------|---------------|-------------|--|
| 2. | Where applicable, reasons for returning the accounts for revision indicating why the accounts could not certified with qualification | NA | | | |
| 3. | Date of submission of revised accounts to Audit where revision was considered Essential. | NA | | | |
| 4. | Dates on which audit was taken up and completed | 15/07/2014 | to 21/07/2014 | | |
| 5. | Date of issue of draft SAR to Autonomous Body for replies/comments from Autonomous Body (if received) | 28/08/2014 | | | |
| 6. | Date of receipt of replies/comments from Autonomous Body (if received) | 04/09/2014 | | | |
| 7. | Date of issue of draft SAR including replies/comments from Autonomous Body along with an Aide-memoire to CAG s' Office for approval. | | | | |
| 8. | (a) Date of to CAG s' office letter Communicating approval SAR.(b) Date of receipt of letter and Approved at 8 (a) | | | | |
| 9. | Date of issue of final Audit Report to Government of India/State Government/CAG s' Office English version Hindi version (if required) | 24/10/2014 | | 2 | |
| 10. | Reasons for delay' if any, at various Stages. | NA | | | |
| 11. | Dates of the previous Audit Reports before | Year | Lok Sabha | Rajya Sabha | |
| | Parliament/Legislature. | 2010-11 | 28.12.2011 | 29.12.2011 | |
| | (where the Audit for previous years have not been | 2011-12 | 07.12.2012 | 11.12.2012 | |
| | placed, years to which these pertain, may also be | 2012-13 | 17.12.2013 | 17.12.2013 | |
| | indicated) | | | Notan | |

Dy. Director (AMG-II)